

The "GHU-Checkist": Validity and acceptability of a 17-words checklist for rapid screening of depressive symptoms and anxiety

Fabienne El-Khoury, Justine Lahaye, Camille Oudinet, Pierre Alexis Geoffroy, Enrique Casalino, Christophe Choquet, Florence Perquier, Michel Lejoyeux

▶ To cite this version:

Fabienne El-Khoury, Justine Lahaye, Camille Oudinet, Pierre Alexis Geoffroy, Enrique Casalino, et al.. The "GHU-Checkist": Validity and acceptability of a 17-words checklist for rapid screening of depressive symptoms and anxiety. The European Journal of Psychiatry, 2022, 10.1016/j.ejpsy.2022.03.002.inserm-03790147

HAL Id: inserm-03790147 https://inserm.hal.science/inserm-03790147

Submitted on 28 Sep 2022

HAL is a multi-disciplinary open access archive for the deposit and dissemination of scientific research documents, whether they are published or not. The documents may come from teaching and research institutions in France or abroad, or from public or private research centers.

L'archive ouverte pluridisciplinaire **HAL**, est destinée au dépôt et à la diffusion de documents scientifiques de niveau recherche, publiés ou non, émanant des établissements d'enseignement et de recherche français ou étrangers, des laboratoires publics ou privés.

The European Journal of Psychiatry 000 (xxxx) 1-8





www.elsevier.es/ejpsy

ORIGINAL ARTICLE

The "GHU-Checkist": Validity and acceptability of a 17-words checklist for rapid screening of depressive symptoms and anxiety

Fabienne El-Khoury^{a,b,*}, Justine Lahaye^a, Camille Oudinet^c, Pierre Alexis Geoffroy^{d,e}, Enrique Casalino^c, Christophe Choquet^c, Florence Perquier^a, Michel Lejoyeux^{a,d,e}

Received 18 June 2021; accepted 8 March 2022 Available online xxx

KEYWORDS

Anxiety; Depressive symptoms; Screening; Psychiatry disorders screening; Emergency department; Assessment scale; Check-list

Abstract

Background and objectives: Early detection of psychiatric disorders in general hospital settings could facilitate a systematic assessment of anxiety and depression, and lessen their non-detection, misdiagnoses and subsequent negative impacts. We built a new short screening tool with simple Yes/No questions on anxiety and depression and examined its diagnostic capacity and acceptability.

Methods: Our cross-sectional study included 608 patients examined in an emergency department at a Parisian general hospital. Their depressive and anxiety symptoms were assessed with the Patient Health Questionnaire (PHQ-9), and the Generalized Anxiety Disorder 7 (GAD-7). Participants also completed the 'GHU-checklist', a list of 17 words evoking moods or feelings. Sensitivity and specificity of the checklist were determined using receiver operating characteristic (ROC) analysis.

Results: 22.7% of participants had depressive symptoms as measured by the PHQ-9, while 25.4% suffered from moderate or severe anxiety. Most participants perceived positively the GHU-checklist, which had a sensitivity of 81.5% in distinguishing patients with depressive symptoms. Sensitivity was 86.0% for moderate anxiety and 94.7% for severe anxiety. The specificity ranged from 64.3% to 71.1%.

Conclusions: A short 17-words checklist is able to ultra-rapidly screen for depressive and anxiety symptoms in non-psychiatric medical settings, and was perceived positively by patients. Its systematic use could facilitate a rapid and systematic assessment of these symptoms, especially in

E-mail address: fabienne.khoury@gmail.com (F. El-Khoury).

https://doi.org/10.1016/j.ejpsy.2022.03.002

0213-6163/© 2022 The Authors. Published by Elsevier España, S.L.U. on behalf of Asociación Universitaria de Zaragoza para el Progreso de la Psiquiatría y la Salud Mental. This is an open access article under the CC BY-NC-ND license

Please cite this article in press as: F. El-Khoury, J. Lahaye, C. Oudinet et al., The "GHU-Checkist": Validity and acceptability of a 17-words checklist for rapid screening of depressive symptoms and anxiety, The European Journal of Psychiatry (2022), https://doi.org/10.1016/j.ejpsy.2022.03.002

^a Department of Epidemiology, GHU Paris - Psychiatry & Neurosciences, 1 rue Cabanis, 75014 Paris, France

^b Sorbonne Université, INSERM UMR_S 1136, Institut Pierre Louis d'Épidémiologie et de Santé Publique IPLESP, Paris, France

^c Emergency Service, AP-HP, University Hospital Bichat-Claude Bernard AP-HP, 46 rue Henri Huchard, 75018 Paris, France

^d Paris University, 5 Rue Thomas Mann, 75013 Paris, France

^e Department of Psychiatry and Addictive Medicine, Hospital Bichat-Claude Bernard, Assistance Publique-Hôpitaux de Paris (AP-HP), 46 rue Henri Huchard, 75018 Paris, France

^{*} Corresponding author at: Social epidemiology departement, Sorbonne Université, INSERM UMR_S 1136, IPLESP, 27 rue Chaligny, 75012, Paris, France.

F. El-Khoury, J. Lahaye, C. Oudinet et al.

crowded and under-staffed settings such as the emergency department. © 2022 The Authors. Published by Elsevier España, S.L.U. on behalf of Asociación Universitaria de Zaragoza para el Progreso de la Psiquiatría y la Salud Mental. This is an open access article under the CC BY-NC-ND license (http://creativecommons.org/licenses/by-nc-nd/4.0/).

Introduction

Depressive and anxiety disorders are the most common and persistent mental health disorders, affecting 4.4% and 3.6% of the world population, respectively. They are one of the leading causes of disability worldwide and are major contributors to the overall global burden of disease. Depression is also one of the most consistent predictors of suicide risk. Tools and programs capable of early detection and treatment of these common mental health problems have been reported to lessen their negative impacts by reducing symptoms and suicide risk.

However, these disorders are too often undetected or under-detected, especially in primary care and general emergency departments, leading to an important proportion of affected patients leaving these settings without proper referral or care.

The prevalence of anxiety and depression is especially high among patients visiting emergency departments (ED) for non-psychiatric conditions. In a study carried out in 14 European ED in 2011, nearly half of patients presented symptoms of anxiety (47%), and 23% had symptoms of depression, as measured by the Hospital Anxiety and Depression Scale (HADS). More recent studies have also reported higher rates of depressive and anxiety symptoms among ED patients compared to the general population. ^{8,9} In fact, mental health problems are a risk factor for repeated ED visits. ¹⁰ Anxiety disorders are also associated with increased healthcare utilization across multiple care settings. ¹¹

Moreover, the COVID-19 pandemic has resulted in a substantial increase in the prevalence of major depressive disorders and anxiety disorders. Access to mental health care was also severely hindered due to the pandemic, significantly increasing unmet mental health needs. 13

Several validated self-administered questionnaires designed to screen for depressive and anxiety symptoms in the general population exist and have been previously used in primary care settings and in the ED. ^{14,15} Nevertheless, these tools are time-consuming and are rarely used in routine practice. Efforts to promote early detection of depressive and anxiety disorders in ED as well as in other primary care settings are hindered by the low self—confidence of care providers in their skills and training to detect mental health problems. ¹⁶ In often crowded and under-staffed contexts, care providers also perceive that time-consuming mental health acts are not a top ED priority. ¹⁷

To face these challenges, we developed a simple, short, "inconspicuous", and self-administered screening tool to detect anxiety and/or depressive symptoms. In this study, we examine the usefulness and acceptability of this simple 17-word mood adjective checklist for screening anxiety and depressive disorders in an ED.

Methods

Setting and participants

Our observational study took place in the ED of the Bichat Claude-Bernard University general Hospital (Assistance Publique Hôpitaux de Paris, Université de Paris), located in the north of Paris, France. It was carried out by the Parisian University Hospital Group (GHU) of Psychiatry and Neurosciences in collaboration with the Assistance Publique Hôpitaux de Paris. Participants were recruited in the waiting areas of the ED, from March 7 to July 6, 2018, by a clinical research assistant, during the daytime (9 am to 5 pm), two days a week. Monday to Friday. Patients were eligible if they were 18 years of age or older, not suffering from a life-threatening condition, and willing to participate in our study. Patients were excluded from the study if they were unable to understand French, if their medical condition was incompatible with questionnaire administration (patients physically unable to read or write, for example), or if they objected to study participation. Age, sex, and reason for non-inclusion were collected on a separate register. All participants received a briefing note explaining the study objectives and were informed of their right to oppose study participation according to the French regulation and study protocol.¹

Data collection

The research assistant explained the study to all potential participants, and if they agreed to participate they were asked to fill in a paper self-administered questionnaire.

The GHU checklist

A single question, "How have you been feeling these past two weeks?" was used to ask participants to describe their main mood(s) and feeling(s). The patient answered by choosing "yes" or "no" to the GHU-checklist of 17 words or short expressions that evoke signs of anxiety or depression, like "stressed", "sad", "calm" etc. (Fig. 1). Three questions on substance use were also included in the checklist (20 in total).

This list was based on expert opinions and an exploratory survey. First, several expert psychiatrists from Paris University had pre-selected a list of words and short expressions figuring in the DSM diagnostic criteria for depression/anxiety. This list was compared with results from an exploratory survey where a dozen psychiatric inpatients were asked to list three words describing their mood or symptoms during the two weeks preceding their hospital admission. The final list was obtained by combining the pre-selected list and the most frequently used words given by patients in the exploratory survey. We then added two "positive" mental health items corresponding to serenity and calmness, which differentiate between anxiety, depression, and a normal state.

Are you feeling (yes or no answers):	Score (if answer is "yes)
Alone / lonely	1
Anguished	1
Anxious	1
Demotivated	1
Depressed	1
Desperate	1
Discouraged	1
Fearful	1
Having dark thoughts /feeling gloomy	1
Having mood swings	1
Lost	1
Sad	1
Shameful	1
Stressed	1
Tired	1
Serene / calm	-1
Supported (social support)	-1
Struggling with alcohol use	
Struggling with other substances use	
Struggling with tobacco use	

Figure 1 Scoring system for the 17-items GHU-checklist score.

Mental health assessment

Overall mental health, as well as depressive and anxious symptoms, were assessed using two validated instruments.

Depressive symptoms in the past 2 weeks were measured by using the Patient Health Questionnaire 9 (PHQ-9; score range from 0 to 27), with a cut-off point \geq 10. ¹⁹ For each participant who had up to 2 missing items with missing values, we imputed missing values with the mean score for all complete data for this score (n=57; 9.6%).

Anxiety level was measured by using the Generalized Anxiety Disorder 7 (GAD-7), which distinguished "moderate anxiety" (GAD score between 10 to 14) and "severe anxiety" (GAD score \geq 15). ²⁰ We also imputed up to 2 missing items with missing values with the mean score for all complete data for this score (n=30; 5.1%).

Additional information

To examine the main demographic characteristics of our participants, the auto-questionnaire also collected information on age, sex, living status, education level, and employment status.

We also collected data from medical records on emergency triage classification, which ranks conditions from least urgent⁵ to most urgent¹.²¹ We also collected data on the reason for admission, and history of psychological or psychiatric follow-up.

Data on substance use was collected as complementary data of the 17-items checklist.

Patients feedback

Patients' perceptions concerning the checklist were collected. Participants were asked whether they ever had the opportunity to fill out this questionnaire or a similar one, as well as its perceived usefulness. They were also asked about perceived difficulties or ease in completing and understanding the questions, and whether the words in the checklist reflected their feelings. They were also asked about possible discomfort with some questions. Open-ended commentaries were also possible.

Data and statistical analysis

The GHU-checklist score

We created a score based on participants' answers to the 17items on the checklist. A response was valid if a participant had answered "yes" to at least one of the items. Each missing value was considered as a "no" answer. Each "yes" response was given a value of 1 point. We then constructed a score by summing the points for all items except for the two related to feeling "calm" or "serene", which were subtracted (Fig. 1). Therefore, the score had a possible range of -2 to 15.

Analysis

Patients' characteristics were described for all included participants. Categorical variables were described by proportions (%); and continuous variables by means and their standard deviation. The age and sex distributions in patients

included and excluded from the study were compared using the t-test and the chi-square test, respectively.

Receiver Operating Curve (ROC) plot curves allowed the calculation of an optimal cut-off point using the SAS macro %ROCPLOT using the Youden index, ²² which allowed the creation of a binary variable characterizing those at risk of depressive or anxiety symptoms (yes/no).

Using the newly binary scale, we calculated sensitivity (Se), specificity (Sp), positive predictive value (PPV), and negative predictive value (NPV) to assess the diagnostic capacity of the dichotomized score.

Analyses were performed using SAS9.4® software (SAS Institute Inc, Cary NC). Statistical significance was determined at the .05 level of confidence.

Results

Participants characteristics

Of the 1599 potential participants admitted to the ED on the days of survey administration, 608 (38%) were included in our study, with valid data for 593 patients. The study's flow chart indicating reasons for non-inclusion is presented in Fig. 2. Among eligible patients, 44.5% were excluded because they did not understand French well enough to be informed about the study and to self-complete the questionnaire (the hospital is based in a very ethnically-diverse geographic location), 34.1% due to either life-threatening or serious medical condition, or a condition which did not allow them to give informed consent and fill out the questionnaire, and 9.3% for other reasons (including unreturned




Figure 2 Flowchart of participants.

questionnaires for 6.9% patients). Non-included patients were significantly older, with a mean age of 46.4 years (sd=17.3 years, p<0.001), and were more often men (62.5%, p<0.001) than included participants.

The socio-demographic, medical, and clinical characteristics of participants are described in Table 1. The mean age of participants was 42.2 years (sd=16.5), the majority were men (53.5%). Most participants were consulting for non-psychiatric reasons (98.2%) and were classified in level 4 (44.1%) or 5 (39.3%) of emergency triage, which corresponds to a stable medical situation, requiring medical care within 120 to 240 minutes. A history of psychiatric or psychological follow-up concerned a quarter of patients (n=155, 25.5%).

Checklist completion

Fig. 3 presents the selection frequency for each item on the checklist. Most participants had checked at least one word or expression in the list (97.5%), with the most selected words being: « tired » (n=402, 67.8 %), « supported » (n=302, 50.9%), « stressed » (n= 288, 48.6%), "calm" (n=255, 43.0%), and « anxious » (n=223, 37.6%). Whereas «having dark thoughts » (n=53, 8.9%), « desperate » (n=40, 6.8%), and « with a sense of shame » (n=40, 6.8%) were the less selected items.

The average score was 2.6 (sd=3.9; min=-2; median =2; max =15).

Diagnostic capacity

About 80% of all participants had completed data for the PHQ-9 (79.8%, n=485), and the GAD-7 (80.4%, n=489) scales, and were therefore included in the tests assessing the diagnostic capacity of the GHU-checklist score.

The optimal cut-off point on the GHU-checklist score calculated by the Youden index was different for the two mental health assessment tests. The Youden index was 4 for mild and major depressive symptoms (PHQ), and moderate anxiety (GAD), and 6 for severe anxiety (GAD). Therefore, we used the lowest cut-off point (<4) to dichotomize the score.

Fig. 4 shows the results of the different diagnostic tests for the newly binary GHU-checklist scale. The capacity of this scale to distinguish patients with overall mental health problems, moderate and severe anxiety, as well as mild and major depressive symptoms was rather high, with sensitivity varying from 81.5% (for mild and major depressive symptoms) to 94.7% (severe anxiety). The specificity varied from 64.3% (for severe anxiety) to 69.5% (moderate anxiety).

Acceptability

Most patients (n=399, 65.5%) had a favorable opinion of this questionnaire. For almost one in four patients, answering this questionnaire allowed them to express difficulties they did not previously have the opportunity to voice (n=122, 22.9%). It was perceived as easy to complete for 80.9% of patients, easy to understand for 68.3% (n=415), interesting (n=334, 54.9%) and conveyed well their feelings for 52.6% (n=320).

Characteristics		GHU-checklist score	
		≥ 3: high risk (n=235; 39.6%)	< 3: low risk (n=358; 60.4%
Age		41.5 (sd=16)	42.7 (sd=17)
Sex	Women	125 (53.2%)	153 (42.7%)
	Men	110 (46.8%)	205 (57.3%)
Living situation	Alone	100 (44.2%)	117 (33.7%)
	With family/relatives	120 (53.1%)	222 (64%)
	In a social or medical institution	2 (0.9%)	1 (0.3%)
	Does not wish to answer	4 (1.8%)	7 (2%)
Education level	Primary school	9 (4%)	13 (3.8%)
	Secondary school/high school	86 (38.2%)	121 (35.3%)
	University degree	125 (55.6%)	190 (55.4%)
	Does not wish to answer	5 (2.2%)	19 (5.5%)
Employment status	Has a professional activity	122 (54%)	227 (65.8%)
	Unemployed	19 (8.4%)	26 (7.5%)
	Does not work	31 (13.7%)	17 (4.9%)
	Retired	29 (12.8%)	38 (11%)
	Student	21 (9.3%)	29 (8.4%)
	Does not wish to answer	4 (1.8%)	8 (2.3%)
Reason for ED visit	Non psychiatric condition	9 (3.8%)	1 (0.3%)
	Psychiatric condition	226 (96.2%)	357 (99.7%)
Emergency triage classification	1 (Most urgent)	2 (0.9%)	0 (0%)
	2	22 (9.5%)	31 (8.7%)
	3	22 (9.5%)	17 (4.8%)
	4	97 (41.8%)	162 (45.5%)
	5 (Least urgent)	89 (38.4%)	146 (41%)
History of psychiatric follow-up	Yes	83 (40.9%)	70 (22.7%)
	No	114 (56.2%)	236 (76.6%)
	Does not wish to answer	6 (3%)	2 (0.6%)
Depressive symptoms (PHQ-9 ≥10)	No	109 (55.3%)	268 (93.1%)
	Yes	88 (44.7%)	20 (6.9%)
Moderate Anxiety (10 ≤GAD-7 <15)	No	123 (62.4%)	280 (95.9%)
	Yes	74 (37.6%)	12 (4.1%)
Severe Anxiety (GAD-7 ≥15)	No	161 (81.7%)	290 (99.3%)
	Yes	36 (18.3%)	2 (0.7%)

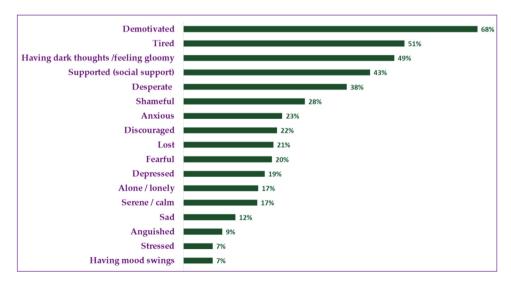


Figure 3 selection frequency for each word and small expression in the GHU 17-items checklist (+ the 3 substance use items).

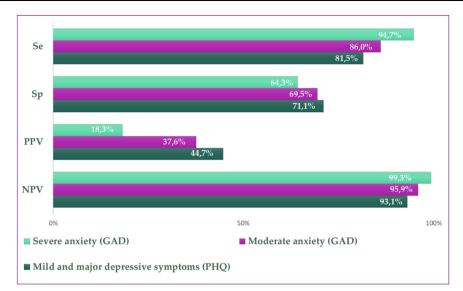


Figure 4 Diagnostic capacity of the 17-items GHU-checklist scale. n=485 for PHQ, and n=489 for GAD.

Discussion

Key results

In this study, a simple 17-word mood adjective checklist displayed high sensitivity in detecting depressive symptoms and anxiety, and good acceptability even among patients not consulting for psychiatric reasons.

Interpretation

Our screening tool has the potential to be used systematically in ED and other medical settings, and assist in optimizing the design of interventions that would reduce the escalation of mental health problems into more long-term problems, and decrease suicide risk.

This short and practical psychiatric screening tool could be made available for non-mental health clinicians in a context of increasing prevalence of depressive symptoms and anxiety, which often go undetected, and an ever-increasing time pressure on busy ED staff. This tool could constitute another systematic emergency department test, along with, for example, blood pressure and sugar testing. A positive screening with this GHU-checklist should lead to a more detailed and precise psychiatric assessment and referral.

Our results corroborate those of other studies on the usefulness of short assessment tools for the detection of mental disorders in a non-psychiatric health care setting. Some studies compared standardized scales with simple questions, such as "are you depressed?", 23 and "Have you felt depressed or sad much of the time in the past year?". 24 These questions had slightly higher specificity than our checklist, but significantly lower sensitivity, the latter being arguably more important for screening tools.

Another mood adjective checklist has also been used for the assessment of anxiety and depression, ²⁵ but it is much longer (consisting of 132 adjectives) and has never been tested among patients not consulting for psychiatric reasons, such as ED patients. Most (97.5%) of participants checked at least one item on the list, which shows that the checklist is easy to

understand and its use seems adapted to the emergency context or other non-psychiatric medical settings. Patients also had a positive reaction to the screening tool, and felt "heard" while waiting to be treated. This screening tool could therefore prompt a more complete psychiatric assessment for patients with potential psychiatric problems, and adequate care. Moreover, our checklist contained two items with a 'positive' connotation, which improved sensitivity and specificity.

Limitations

Findings from this study should be interpreted with the following limitations: The first limitation is potential selection bias. The main exclusion criteria were having a life-threatening medical condition and inability to understand French, which means our sample is not representative of all ED patients. Also, we observed a difference in age and sex distribution between included and non-included participants, and we did not include patients visiting at night or during the weekend.

Furthermore, because the study was conducted in a hospital in the north of Paris with relatively young patients who are multicultural and more socio-economically vulnerable than the rest of the Parisian population, ²⁶ the generalizability of our findings may be limited.

Future research in other geographical areas and/or in other medical settings would be pertinent.

To our knowledge, our checklist tests the first ultra-rapid screening tool on un-selected patients who were consulting for non-psychiatric reasons.

Moreover, our objective was not to describe the prevalence of anxiety and depressive symptoms among our study sample, but to compare our screening instrument to two other validated scales.

Another potential limitation is incomplete data, for around 20% of participants, on mental health scales serving as gold standards in the tests assessing the diagnostic capacity of the GHU-checklist score. However, the difficulties patients have in filling in the validated scales highlight the need to put in place simpler tools such as the GHU 17-items

checklist. It is usual to have incomplete data in real life settings, especially concerning mental health measurement. Our screening checklist could limit such bias.

Implications

We demonstrate the usefulness of a simple, non-invasive 17-items checklist, able to screen for anxiety and depressive symptoms in non-psychiatric medical settings. Our screening tool could be easily self-administered in often overcrowded ED as well as in other non-psychiatric medical settings such as general medical waiting rooms, where practitioners have limited time and where psychometric scales could be unsuitable. Our checklist could therefore improve the identification of affected patients and increase referrals to psychiatrists, potentially contributing to reducing suicide risk. It could also be used in automated admission forms. Ethical considerations

The study protocol was approved by an ethical committee (CPP Sud Est V) on November 23rd 2017 (IDRCB number: 2017 – A02974-49). Informed consent was obtained from all participants.

Conflict of interest

The authors declare no conflict of interest

Funding

This research did not receive any specific grant from funding agencies in the public, commercial, or not-for-profit sectors, and was carried out by the GHU (the Parisian University Hospital Group (GHU) of Psychiatry and Neurosciences), a public institute.

Acknowledgements

We like to thank all the members of the Delegation for Clinical Research and Innovation (DRCI) at the Parisian University Hospital Group (GHU) of Psychiatry and Neurosciences, who helped us with the administrative procedures. We also thank all the personnel at the Bichat Hospital's ED (Assistance Publique Hôpitaux de Paris) for their cooperation.

References

- W.H.O.. Depression and Other Common Mental Disorders: Global Health Estimates. Geneva: World Health Organization; 2017. p. 1-24.
- WHO. Depression Fact Sheet [Internet]. WHO Fact Sheets; 2020. [cité 9 mars 2020]. Disponible sur: https://www.who.int/news-room/fact-sheets/detail/depression.
- 3. Konnopka A, König H. Economic burden of anxiety disorders: a systematic review and meta-analysis. Pharmacoeconomics. 2020;38(1):25-37.. janv.
- Beghi M, Rosenbaum JF, Cerri C, Cornaggia CM. Risk factors for fatal and nonfatal repetition of suicide attempts: a literature review. Neuropsychiatr Dis Treat. 2013;9:1725-36.

- Siu AL, Bibbins-Domingo K, Grossman DC, Baumann LC, Davidson KW, Ebell M, et al. Screening for depression in adults: US preventive services task force recommendation statement. JAMA. 2016;315(4):380-7.. 26 janv.
- Downey LVA, Zun LS, Burke T. Undiagnosed mental illness in the emergency department. J Emerg Med. 2012;43(5):876-82.. 1 nov.
- Perruche F, Elie C, d'Ussel M, Ray P, Thys F, Bleichner G, et al. Anxiety and depression are unrecognised in emergency patients admitted to the observation care unit. Emerg Med J. 2011;28 (8):662-5...1 août.
- Beiser DG, Ward CE, Vu M, Laiteerapong N, Gibbons RD. Depression in emergency department patients and association with health care utilization. Acad Emerg Med. 2019;26 (8):878-88.
- Abar B, Holub A, Lee J, DeRienzo V, Nobay F. Depression and anxiety among emergency department patients: utilization and barriers to care. Acad Emerg Med. 2017;24(10):1286-9.
- Soril LJJ, Leggett LE, Lorenzetti DL, Noseworthy TW, Clement FM. Characteristics of frequent users of the emergency department in the general adult population: a systematic review of international healthcare systems. Health Policy. 2016;120 (5):452-61.. 1 mai.
- Horenstein A, Heimberg RG. Anxiety disorders and healthcare utilization: a systematic review. Clin Psychol Rev. 2020;81:101894. 1 nov.
- 12. Santomauro DF, Herrera AMM, Shadid J, Zheng P, Ashbaugh C, Pigott DM, et al. Global prevalence and burden of depressive and anxiety disorders in 204 countries and territories in 2020 due to the COVID-19 pandemic. Lancet North Am Ed. 2021;398 (10312):1700-12.. 6 nov.
- 13. Vahratian A, Blumberg SJ, Terlizzi EP, Schiller JS. Symptoms of anxiety or depressive disorder and use of mental health care among adults during the COVID-19 pandemic United States, August 2020—February 2021. MMWR Morb Mortal Wkly Rep. 2021;70(13):490-4.. 2 avr.
- 14. Begum N, Donald M, Ozolins IZ, Dower J. Hospital admissions, emergency department utilisation and patient activation for self-management among people with diabetes. Diabetes Res Clin Practice. 2011;93(2):260-7.. août.
- 15. Eken C, Oktay C, Bacanli A, Gulen B, Koparan C, Ugras SS, et al. Anxiety and depressive disorders in patients presenting with chest pain to the emergency department: a comparison between cardiac and non-cardiac origin. J Emerg Med. 2010;39 (2):144-50.. août.
- **16.** Betz ME, Sullivan AF, Manton AP, Espinola JA, Miller I, Camargo CA, et al. Knowledge, attitudes, and practices of emergency department providers in the care of suicidal patients. Depress Anxiety. 2013;30(10):1005-12.
- 17. Petrik ML, Gutierrez PM, Berlin JS, Saunders SM. Barriers and facilitators of suicide risk assessment in emergency departments: a qualitative study of provider perspectives. Gen Hosp Psychiatry. 2015;37(6):581-6.. nov.
- **18.** Toulouse E, Lafont B, Granier S, Mcgurk G, Bazin J-E. French legal approach to patient consent in clinical research. Anaesthesia Critical Care Pain Med. 2020;39(6):883-5.. 1 déc.
- 19. Arroll B, Goodyear-Smith F, Crengle S, Gunn J, Kerse N, Fishman T, et al. Validation of PHQ-2 and PHQ-9 to screen for major depression in the primary care population. Ann Fam Med. 2010;8(4):348-53.. 1 juill.
- 20. Spitzer RL, Kroenke K, Williams JBW, Löwe B. A brief measure for assessing generalized anxiety disorder: the GAD-7. Arch Intern Med. 2006;166(10):1092-7.. 22 mai.
- 21. Taboulet P, Vincent-Cassy C, Squara P-A, Resche-Rigon M. Validité de la FRENCH, l'échelle de tri des urgences hospitalières élaborée par la Société française de médecine d'urgence. Ann Fr Med Urgence. 2019;9(1):10-6.. janv.

F. El-Khoury, J. Lahaye, C. Oudinet et al.

- 22. SAS support. Plot ROC curve with cutpoint labeling and optimal cutpoint analysis [Internet]. 2005 [cité 26 mars 2020]. Disponible sur: http://support.sas.com/kb/25/018.html
- 23. Kawase E, Karasawa K, Shimotsu S, Imasato S, Ito K, Matsuki H, et al. Evaluation of a one-question interview for depression in a radiation oncology department in Japan. Gen Hosp Psychiatry. 2006;28(4):321-2.. août.
- 24. the KORA study groupBlozik E, Scherer M, Lacruz ME, Ladwig K-H. Diagnostic utility of a one-item question to screen for
- depressive disorders: results from the KORA F3 study. BMC Fam Pract. 2013;14(1):198.. déc.
- 25. Lubin B, Collins JF, Seever M, Whitlock RV. Readability of the depression adjective check lists (DACL) and the multiple affect adjective check list-revised (MAACL-R). J Clin Psychol. 1991;47 (1):91-3... janv.
- Une mosaïque sociale propre à Paris Insee Analyses Ile-de-France - 53 [Internet]. [cité 3 oct 2018]. Disponible sur: https://www.insee.fr/fr/statistiques/2572750