

Profiles of Functioning in 5.5-Year-Old Very Preterm Born Children in France: The EPIPAGE-2 Study

E Sabrina Twilhaar, Véronique Pierrat, Laetitia Marchand-Martin, Valérie Benhammou, Monique Kaminski, Pierre-Yves Ancel

▶ To cite this version:

E Sabrina Twilhaar, Véronique Pierrat, Laetitia Marchand-Martin, Valérie Benhammou, Monique Kaminski, et al.. Profiles of Functioning in 5.5-Year-Old Very Preterm Born Children in France: The EPIPAGE-2 Study. Journal of the American Academy of Child and Adolescent Psychiatry, In press, pp.S0890-8567(21)01366-6. 10.1016/j.jaac.2021.09.001. inserm-03346843v1

HAL Id: inserm-03346843 https://inserm.hal.science/inserm-03346843v1

Submitted on 16 Sep 2021 (v1), last revised 4 Oct 2021 (v2)

HAL is a multi-disciplinary open access archive for the deposit and dissemination of scientific research documents, whether they are published or not. The documents may come from teaching and research institutions in France or abroad, or from public or private research centers. L'archive ouverte pluridisciplinaire **HAL**, est destinée au dépôt et à la diffusion de documents scientifiques de niveau recherche, publiés ou non, émanant des établissements d'enseignement et de recherche français ou étrangers, des laboratoires publics ou privés.

Profiles of functioning in 5.5-year-old very preterm born children in France: the EPIPAGE-2 study

Running title:

Outcome profiles after preterm birth

E. Sabrina Twilhaar, PhD,^a Véronique Pierrat, MD, PhD,^{a,b} Laetitia Marchand-Martin, MSc,^a Valérie Benhammou, PhD,^a Monique Kaminski, MSc,^a Pierre-Yves Ancel, MD, PhD^{a,c}

^a Université de Paris, Institut National de la Santé et de la Recherche Médicale (INSERM),
Paris, France
^b CHU Lille, Jeanne de Flandre Hospital, Lille, France
^c Assistance Publique-Hôpitaux de Paris, Clinical Investigation Center P1419, Paris, France

Corresponding author:

Dr. E. Sabrina Twilhaar Bâtiment Recherche - Hôpital Tenon 4 rue de la Chine 75020 Paris sabrina.twilhaar@inserm.fr

Disclosures: The authors report no conflicts of interest. The EPIPAGE-2 study was financially supported by The French Institute of Public Health Research/Institute of Public Health and its partners: the French Health Ministry, the National Institute of Health and Medical Research (INSERM), the National Institute of Cancer, and the National Solidarity Fund for Autonomy (CNSA); The National Research Agency through the French EQUIPEX program of investments in the future (reference ANR-11-EQPX-0038); The PREMUP Foundation; Fondation de France (reference 11779); Fondation pour la Recherche Médicale (SPF20160936356); Programme Hospitalier de Recherche Clinique Epinutri (DGOS13-040). The funding sources had no role in the study design; the collection, analysis and interpretation of data; writing of the report; and the decision to submit the article for publication.

Acknowledgements: We would like to thank the families of preterm infants in the EPIPAGE-2 cohort study for their participation and all maternity and neonatal units in France for their cooperation.

Author contribution:

Conceptualization: Twilhaar, Pierrat, Kaminski Data curation: Marchand-Martin, Benhammou Formal analysis: Twilhaar Funding acquisition: Ancel Methodology: Twilhaar, Kaminski Project administration: Benhammou Supervision: Pierrat, Kaminski, Ancel Visualization: Twilhaar Writing – original draft: Twilhaar Writing – review and editing: Pierrat, Marchand-Martin, Benhammou, Kaminski, Ancel

Presentation information: This study was presented as an abstract at the 8th Congress of the European Academy of Paediatric Societies; October 16-19, 2020; Barcelona (virtual congress).

Key words: Infant, Premature; Motor Skills; Cognition; Neurodevelopmental Disorders; Latent Class Analysis

Words:

4498

Abstract

Objective: Very preterm born children are at risk for impairments in multiple neurodevelopmental domains, but outcomes vary between individuals. The present study aimed to distinguish subgroups with distinct profiles of functioning across motor, cognitive, behavioral, and psychosocial domains. These profiles were related to neonatal and social/environmental factors.

Methods: The sample included 1977 children born very preterm (<32 weeks' gestation) in 2011 from the French population-based EPIPAGE-2 cohort. Using latent profile analysis, subgroups of children were distinguished based on their functioning at 5.5 years. The relation between outcome profiles and neonatal and social/environmental factors was tested using multivariable multinomial logistic regression analysis.

Results: Four subgroups with distinct outcome profiles were distinguished: no deficit in any domain (45%), motor and cognitive deficits without behavioral/psychosocial deficits (31%), primarily behavioral and psychosocial deficits (16%), and deficits in multiple domains (8%). Male sex (OR=2.1-2.7), bronchopulmonary dysplasia (OR=2.1-2.8), low parental education level (OR=1.8-2.1), and parental non-European migrant status (OR=2.3-3.0) were independently associated with higher odds for all suboptimal outcome profiles compared to the favorable outcome profile.

Conclusion: Among 5.5-year-old very preterm born children, subgroups can be distinguished with distinct outcome profiles that vary in severity, type, and combinations of deficits. This information is important for the development of interventions that are tailored to the needs of large subgroups of children across multiple domains of functioning. General neonatal and social/environmental factors may be useful for early identification of very preterm born children at risk for general rather than domain-specific impairments.

Very preterm birth (<32 weeks' gestation) is associated with poorer intelligence,¹ academic outcomes,¹ and motor skills,² and an increased risk for behavioral and socio-emotional problems³ compared to full-term birth. These neurodevelopmental outcomes have not improved over the last decades^{1,4,5} and impairments do not ameliorate when children grow older.⁶⁻⁹ Moreover, there is currently little evidence in support of intervention programs that meaningfully improve long-term neurodevelopmental outcomes after very preterm birth.¹⁰⁻¹² However, most studies evaluated outcomes or intervention effects at group level, without addressing the large heterogeneity in the population. Consequently, there is lack of insight in the specific needs of subgroups of children and it remains poorly understood which children have an increased risk for impairment and why. This limits early identification of high-risk infants who may benefit from close monitoring and early support and development of tailored prevention and intervention strategies.

Recently, studies started examining the heterogeneity in outcomes after extremely/very preterm birth by identifying subgroups of children with different outcome profiles. Burnett and colleagues¹³ found four subgroups of extremely preterm born children with distinct profiles of behavioral and social-emotional problems. In a study on intelligence and executive function in extremely preterm born children, four subgroups were distinguished that mainly differed in terms of severity of deficits.¹⁴ However, the extent to which a child is able to successfully adapt to and function in daily life is not determined by functioning in one isolated domain but by functioning across multiple inter-related developmental domains. Therefore, identification of subgroups based on functioning in multiple domains would give a better reflection of the overall impact of very preterm birth and proportions of children with and without impairments. In a small sample of 85 very preterm and 40 full-term children, Lean et al.¹⁵ recently described four subgroups based on cognitive, language, and motor performance, and behavioral and socio-emotional difficulties at 5 years of age. Of the very preterm born children, 27% had no

impairments, 45% showed a profile with mild cognitive, language, and motor problems, 13% had moderate to severe parent-rated behavioral/psychosocial difficulties, while for 15% these difficulties were only reported by teachers. Although limited by the small sample size, these findings suggest that meaningful subgroups with distinct profiles of difficulties across multiple developmental domains may be identified in the very preterm population.

In addition to insight in distinct outcome profiles among very preterm born children, early identification of problems, support, and development of interventions will benefit from knowledge about which children are most likely to show which specific outcomes. Heeren et al.¹⁴ and Burnett et al.¹³ described differences in gestational age (GA), sex, social risk, and maternal mental health between profiles. Lean et al.¹⁵ found that family but not neonatal risk was associated with different outcome profiles. However, the lack of an association with neonatal factors could also be explained by the small number of very preterm born children included in that study. In moderately/late preterm born children, Johnson et al.¹⁶ found that GA, sex, pre-eclampsia, breastfeeding, and socio-economic risk were associated with different cognitive and behavioral profiles at 5 years of age. The present study extends previous research by (1) identifying subgroups of children with distinct profiles of functioning across cognitive, motor, behavioral, and psychosocial domains in a large population-based cohort of very preterm born children in France (EPIPAGE-2) at 5.5 years of age, and (2) by studying the association between profiles and neonatal and social/environmental factors.

Methods

Study population

EPIPAGE-2 is a prospective population-based cohort study designed to follow-up preterm infants born at 22-34 weeks GA in France in 2011 until age 12 years.¹⁷ The present study is focused on outcomes of children born very preterm (<32 weeks' gestation) at 5.5 years of age.

Participants were recruited at birth. From all live born infants at 22-31 weeks GA, 3254 children were alive and eligible for follow-up at age 5.5 years, of which 2313 children participated in assessments (71.1%). Participant flow from birth to follow-up at 5.5 years is presented in *Figure 1*. One infant born at 22-23 weeks' gestation survived, who was lost to follow-up at 5.5 years. Infants born at 22-26 weeks GA were recruited during an eight-month-period and infants born at 27-31 weeks GA during six months.

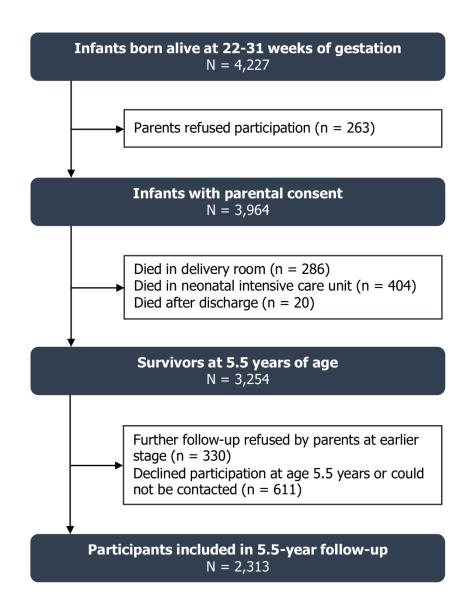


Figure 1: Participant Flow from Birth to Follow-Up at 5.5 Years of Age

A sample of 592 full-term peers (singletons, 37-40 weeks GA, born between September 27-December 5, 2011) was included as a reference sample. This sample was recruited from the population-based ELFE cohort (N=18040)¹⁸ to be assessed following the EPIPAGE-2 protocol. For financial and organisational reasons, 600 children could be assessed, which was sufficient to obtain estimates of main outcomes with good precision.¹⁹ From all eligible children (N=3430), 2846 parents agreed to participate, of whom 1405 parents were contacted. Recruitment was terminated after inclusion of the desired number of 600 children.¹⁹

Cognitive, motor, behavioral, and psychosocial functioning

The Wechsler Preschool and Primary Scale of Intelligence, fourth edition (WPPSI-IV) was used to assess cognitive abilities, using the indices verbal comprehension, visuospatial ability, fluid reasoning, working memory, and processing speed. Index scores were derived using age-specific norms. Indices have adequate to good internal consistency (r=0.8-0.9) and sufficient to good test-retest reliability (r=0.6-0.8).²⁰

The Movement Assessment Battery for Children, second edition $(MABC-II)^{21}$ is a battery to test motor abilities in three domains: manual dexterity, aiming and catching, and balance. Subtests for the age band 3-6 years were administered. The test has age-standardized norms and test-retest reliability was sufficient to good for all domains (*r*=0.7-0.8).²¹

Parents rated their child's behavior on the 25 items of the Strengths and Difficulties Questionnaire (SDQ) to assess the degree of emotional symptoms, conduct problems, hyperactivity/inattention, and peer relationship problems. Subscale scores were only computed if the number of missing items per subscale was <3 (see http://www.sdqinfo.org). Internal consistency was low to moderate for peer and conduct problems (α =0.5-0.6) and sufficient for emotional and hyperactivity/inattention problems (α =0.7-0.8).²² Test-retest reliability was sufficient for all subscales (*r*=0.7).²²

The Social Communication Questionnaire (SCQ) was filled out by parents to rate symptoms of autism spectrum disorders on 40 items across three domains: social interaction, communication, and repetitive behavior. In line with Johnson et al.,²³ subscale scores were only computed for cases with <3 missing items on the repetitive behavior subscale and <4 missing items on the communication and social interaction subscales. In these cases, missing values were replaced by the most frequent value (0 or 1) within each subscale. Internal consistency of the SCQ was found to be good (α =0.8).²⁴

Predictors of outcome profiles

Potential predictors of profiles of functioning were chosen based on previous studies,¹³⁻¹⁶ their known impact on brain function, and the incidence.¹ The following perinatal factors were included: sex, GA (weeks), small for gestational age (SGA; birth weight <10th percentile for GA and sex on French intrauterine growth curves²⁵), bronchopulmonary dysplasia (BPD; \geq 28 days of >21% oxygen supply plus <30% oxygen (moderate) or \geq 30% oxygen and/or positive pressure (severe) at 36 weeks post-menstrual age²⁶), severe brain lesions (intraventricular hemorrhage grade 3/4, cystic periventricular leukomalacia), late onset sepsis (LOS; positive blood culture and \geq 5 days antibiotics treatment), and receipt of breast milk at discharge (partly or exclusively). Socio-economic factors were measured at 5.5 years and included parental education level, as determined by the highest level of both parents or one parent in single-parent families (low: high school or lower; intermediate: post-secondary or short tertiary education; high: bachelor degree or higher), non-European country of birth of one or both parents (Maghreb, other African, other country), parent(s) without employment (one or both parents being unemployed or inactive), and single parenthood.

Procedure

The study was approved by the National Data Protection Authority (CNIL DR-2016-290), the Consultative Committee on Treatment of Information on Personal Health Data for Research Purposes (no. 16.263) and the Committee for Protection of People Participating in Biomedical Research (no. 2016-A00333-48). Written informed consent of both parents was required for participation in the 5.5-year follow-up. Participants were invited at one of the regional centers for assessments. The MABC-II was administered during medical assessment by a pediatrician. The WPPSI-IV was part of a battery of neuropsychological tests administered by trained psychologists. The SDQ and SCQ were completed by parents.

Statistical analysis

Data weighting. Data of the very preterm sample were weighted to account for differences in the recruitment duration between children born at GA <27 weeks and 27-31 weeks. Data of the ELFE cohort,¹⁸ from which the full-term sample was selected, were weighted to increase the representativeness of the sample for the general population of term-born children in France in 2011. More details are provided elsewhere.^{18,19}

Latent profile analysis. Mplus version 8 (Muthen & Muthen, 1998-2017) was used for all analyses. Mixture modeling, more specifically latent profile analysis (LPA), was performed to distinguish subgroups of very preterm born children based on 15 indicator variables, i.e. subscale scores of the WPPSI-IV, MABC-II, SDQ, and SCQ. Data of the full-term sample were not included in the LPA, but weighted means and standard deviations were used to indicate the degree of impairments in the very preterm sample. The model was adjusted for clustering of children within families with multiples. Missing data on indicator variables were treated using full-information maximum likelihood estimation.²⁷ Models with an increasing number of profiles were tested. Bayesian Information Criterion (BIC), sample-size adjusted BIC (aBIC), and Lo-Mendell-Rubin (LMR) likelihood-ratio test were used to guide model selection.²⁸ Discrimination between profiles is indicated by the entropy. Classification probabilities describe the probability that a case is assigned to a certain subgroup instead of the other subgroups. In addition, the decision on the number of profiles was informed by the meaningfulness and size of subgroups.²⁹ Subsequently, relations between latent profiles and potential risk factors were explored in a multivariable multinomial logistic regression model, adjusting for classification error introduced with profile assignment³⁰ by using the R3STEP command implemented in Mplus. For GA, both linear and non-linear relations with latent profiles were considered. Missing values in predictor variables were imputed using Bayesian estimation with 20 imputed datasets²⁷ based on available data on all indicators and predictors in the model.

Results

Sample characteristics and missing data

A total of 1977 of the 2313 very preterm born children who participated in the follow-up at 5.5. years (85.5%) completed at least three of the four tests. This sample was used for the LPA. Sample characteristics are shown in *Table 1*. The percentage of missing data for the 15 indicators was 12%, with 94.2% of the sample having ≤ 1 missing values. The percentage of missing values across the 11 predictors was 16.7%. The vast majority of cases (93.4%) had missing values for ≤ 1 predictor. The percentages per variable are presented in *Table S1* (end of document). Missing data for indicators were associated with observed values on other indicators. The same was true for missing data for predictors (data available from author).

The study sample (N=1977) was compared with very preterm born children who participated but had too many missing values on the indicator variables (i.e. more than one of the four tests was not completed) (n=336) and with children who were alive and eligible for

follow-up but did not participate in the 5.5-year follow-up (*n*=941) on neonatal and parental characteristics and presence of disabilities (*Table 1*). Percentage of parent(s) with a low education level, without employment, born outside Europe, or single parenthood was lower among very preterm born children included in the analysis than those not included. These groups did not differ on neonatal characteristics, except that a higher percentage of children in the study sample received breast milk at discharge. Percentage of children with cerebral palsy and moderate to severe cognitive impairment was significantly lower in the study sample compared to the group of children who did not complete more than one of the tests. The full-term reference sample was representative for the general population in terms of sex, single parenthood, maternal country of birth, and maternal education level (see *Table S2*).

 Table 1: Characteristics of Very Preterm Born Children Included and Not Included in the Analysis

| | Very preterm | More than 1/4 tests | No participation in | |
|--|----------------|---------------------|---------------------|---------------------|
| | study sample | not completed | 5-year follow-up | р |
| | (N=1977) | (n=336) | (n=941) | |
| Neonatal characteristics | | | | |
| Sex, % male | 52.5 | 49.5 | 52.9 | 0.44 |
| Gestational age, weeks, M (SD) | 28.9 (1.9) | 29.1 (1.8) | 29.0 (1.9) | 0.73 |
| Birth weight, grams, M (SD) | 1217.0 (345.0) | 1256.4 (332.2) | 1239.7 (342.7) | 0.89 |
| Small for gestational age, % | 36.5 | 32.5 | 34.8 | 0.22 |
| Multiple birth, % | 33.0 | 36.2 | 29.8 | 0.03 ^a |
| Breast milk at discharge, % | 52.8 | 47.8 | 35.7 | < 0.001 |
| Moderate/severe bronchopulmonary dysplasia, % | 12.1 | 11.1 | 9.9 | 0.15 |
| Severe brain lesions, % | 5.0 | 4.5 | 5.8 | 0.50 |
| Late onset sepsis, % | 21.7 | 19.5 | 18.5 | 0.07 |
| Parental characteristics | | | | |
| Parental education level at 5.5 years | | | | |
| High school or lower | 37.4 | 52.2 | NA | |
| Post-secondary or short tertiary education | 26.0 | 20.8 | NA | < 0.001 |
| Bachelor degree or higher | 36.6 | 27.0 | NA | |
| Maternal education level at birth | | | | |
| Less than upper secondary education | 45.3 | 56.3 | 68.4 | |
| Upper/post-secondary or short tertiary education | 24.5 | 19.5 | 16.8 | < 0.001 |
| Bachelor degree or higher | 30.2 | 24.2 | 14.8 | |
| Parent(s) without employment at birth, % | 32.6 | 42.1 | 54.9 | < 0.001 |
| Parent(s) without employment at 5.5 years, % | 41.1 | 53.6 | NA | < 0.001 |
| Parental place of birth | | | | |
| Metropolitan France | 70.1 | 65.4 | 56.3 | <0.001 ^b |

| French overseas territories | 5.3 | 5.8 | 5.8 | |
|---|------|------|------|----------|
| Other European country | 2.7 | 4.9 | 4.3 | |
| Maghreb country | 9.5 | 13.5 | 12.9 | |
| Other African country | 7.5 | 6.5 | 12.1 | |
| Other country | 4.8 | 4.0 | 8.7 | |
| Single parenthood at birth | 7.1 | 8.4 | 13.4 | < 0.001° |
| Single parenthood at 5.5 years | 13.3 | 12.0 | NA | 0.50 |
| Disability at age 5.5 years | | | | |
| Cerebral palsy, ^d % | 5.3 | 8.1 | NA | 0.02 |
| Moderate/severe neurosensory impairment, ^e % | 1.6 | 2.7 | NA | 0.48 |
| Motor impairment, ^f % | 12.8 | 15.1 | NA | 0.56 |
| Cognitive impairment, ^g % | 11.9 | 22.9 | NA | 0.02 |

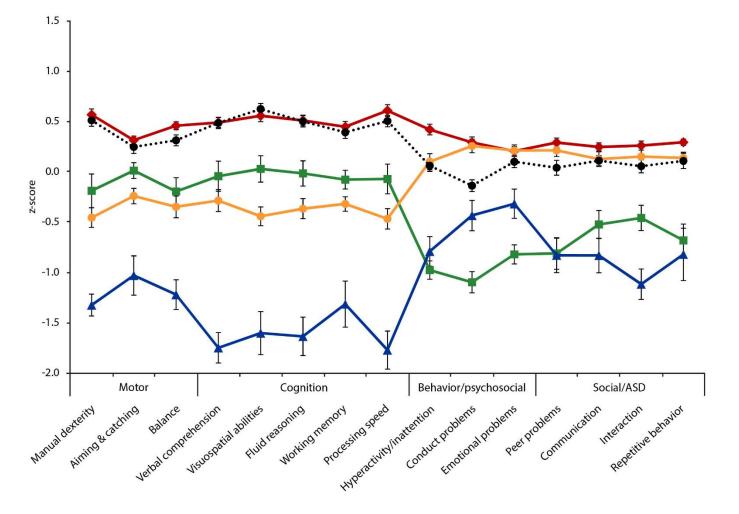
Note: Percentages, means (M), standard deviations (SD) and corresponding chi-square and *t*-tests were weighted according to sampling weights. ^a Differences were not significant between the study sample and children who did not complete more than one of the four tests ($\chi^2(1)=1.70$, p=0.19) and between the study sample and children who were lost to follow-up ($\chi^2(1)=3.79$, p=0.05); ^b For the difference between the study sample and children who did not complete more than one of the four tests, test statistics were $\chi^2(5)=314.01$, p=0.02); ^c Differences were not significant between the study sample and children who did not complete more than one of the four tests, test statistics were $\chi^2(5)=314.01$, p=0.02); ^c Differences were not significant between the study sample and children who did not complete more than one of the four tests ($\chi^2(1)=0.84$, p=0.36); ^d Any level of severity (Gross Motor Function Classification System level 1 or higher); ^e Binocular visual acuity <3.2/10 and/or uni- or bilateral hearing loss >40 dB not or partially corrected with hearing aids; ^f Total score Movement Assessment Battery for Children II <5th percentile of the full-term sample; ^g Full-scale IQ more than 2 SD below the mean of the full-term sample.

Model selection

Model fit statistics are presented in *Table S3*. LMR pointed to a model with four latent profiles. BIC and aBIC continued to decrease, although to a lesser extent, when fitting a five-profile model, but this resulted in one profile comprising a very small proportion of the sample (4%). In the four-profile model, one of the profiles also represents a relatively small percentage of children (8%). However, this profile is also distinguished in the three-profile model and describes an important subgroup of children, namely those children with the poorest outcomes. Considering both statistical information and qualitative differences between profiles, the fourprofile model was selected.

Profiles of functioning

The four profiles are plotted in *Figure 2*. Two groups of profiles can be distinguished: one profile describing favorable outcomes across domains (45%) and three profiles describing suboptimal functioning (55%). The first is called the "favorable outcomes" profile, because functioning is highly similar to the full-term sample in all domains (within 0.5 SD), with significantly less symptoms of hyperactivity/inattention, conduct, and social problems. From the profiles describing suboptimal functioning, the "behavioral/psychosocial difficulties" profile was found in 16% of the children and mainly characterized by mild behavioral and psychosocial difficulties (~1 SD below full-term children). In contrast, 31% showed low-average to mildly impaired motor and cognitive functioning (~1 SD below full-term children) in absence of behavioral and psychosocial difficulties (motor/cognitive deficits" profile). Lastly, a relatively small percentage of children (8%) showed a profile with mild to moderate difficulties in all domains (~1 to >2 SD below full-term children), except conduct and emotional problems. This profile is called "multidomain impairments".






Figure 2: Estimates of Functioning Across Domains for the Four Latent Profiles

Note: Functioning of full-term children is plotted as a reference (dotted line). Scores for both the very preterm and full-term sample were standardized according to the very preterm sample (i.e. z=0 corresponds to the weighted mean of the very preterm sample) and scaled so that a lower z-score reflects poorer performance or an increase in difficulties for all indicators

Relation with risk factors

Figure 3 shows the results of the multivariable multinomial logistic regression model. For GA, a linear term was included in the model since bivariate regression analyses showed significant effects for the linear as opposed to quadratic (p=0.57-0.76) and cubic (p=0.23-0.85) terms. Male sex, BPD, low parental education level, parent(s) being born outside Europe, and having parent(s) without employment were independently associated with increased odds of all three suboptimal outcome profiles in comparison to the favorable outcome profile. For example, when all other risk factors in the model were taken into account, boys had 2.7 times higher odds than girls to show a profile of behavioral/psychosocial difficulties as opposed to a favorable outcome profile. When controlling for other factors, GA and SGA were only negatively associated with a profile of multidomain impairments and not with behavioral/psychosocial or motor/cognitive deficits. LOS, receipt of breast milk, and single parenthood were not independently associated with any profile. *Table S4* presents characteristics of the four subgroups according to outcome profile, classified based on the highest probability for one of the profiles.

Further specification of results according to parental place of birth is shown in *Table S5*. For children from parent(s) born in Maghreb or other African countries odds for all three suboptimal profiles were increased compared to children of whom both parents were born in Metropolitan France/Europe. For children from parent(s) born in other non-European countries or in French overseas territories odds were higher for behavioral/psychosocial and multidomain impairments but not motor/cognitive deficits. Results for the latter group may mainly be driven by the large proportion of these children who were born in the overseas territories themselves (70%), which was associated with increased odds for multidomain (OR=5.06, 95% CI 2.75, 9.31) and behavioral/psychosocial difficulties (OR=2.44, 95% CI 1.29, 4.62). It should be noted that confidence intervals for all these results are wide (see *Table S5*), requiring cautious interpretation.

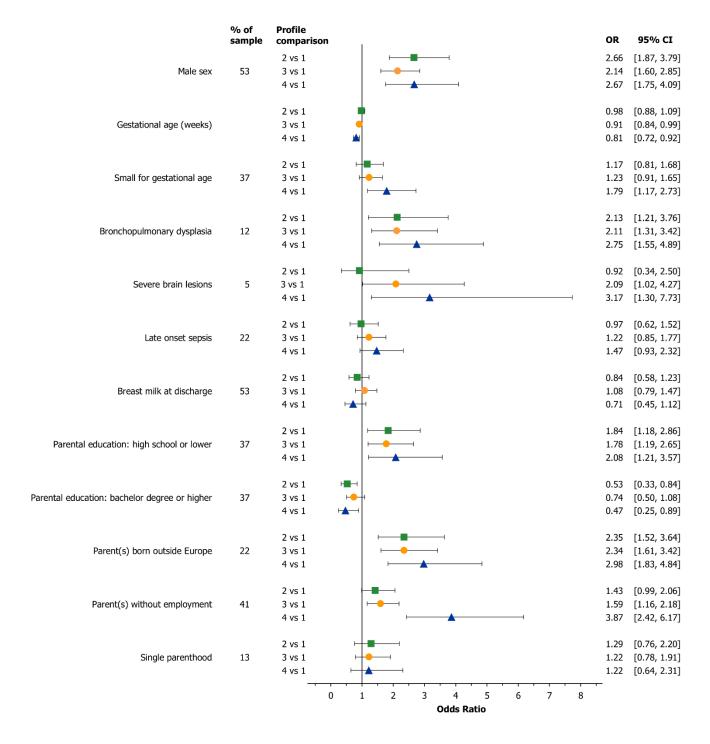


Figure 3: Odds Ratios for the Relation Between Predictors and Suboptimal Outcome Profiles Relative to the Favorable Outcome Profile

Note: 1 = "favorable outcome", 2 = "behavioral/psychosocial difficulties", 3 = "motor/cognitive deficits", 4 = "multidomain impairments".

A few predictors were associated with differences in odds between the multidomain impairments profile and the other two suboptimal outcome profiles. Parental non-European immigrant status (OR=1.72, 95% CI 1.11, 2.66) and unemployment/inactivity (OR=2.35, 95% CI 1.46, 3.78) were associated with increased odds for multidomain impairments as opposed to mild motor/cognitive deficits. Lower GA (weeks; OR=1.20, 95% CI 1.05, 1.37), severe brain lesions (OR=3.40, 95% CI 1.12, 10.34), and unemployed/inactive parents (OR=2.63, 95% CI 1.57, 4.43) were associated with higher odds for multidomain impairments than a profile with mainly behavioral/psychosocial difficulties. None of the predictors were associated with differences in odds between the behavioral/psychosocial and motor/cognitive difficulties profiles.

Discussion

The present study is the first large-scale study to identify subgroups of very preterm born children according to their motor, cognitive, behavioral, and psychosocial functioning at 5.5 years of age in a population-based cohort of 1977 children. Four subgroups were distinguished, each showing a different profile of outcomes. A large minority of children (45%) showed no difficulties in any of the developmental domains. The majority (55%) of 5.5-year old very preterm born children showed one of three suboptimal outcome profiles that differed in severity, type, and combination of difficulties: 31% of the children showed low-average to mildly impaired motor and cognitive functioning in absence of behavioral and psychosocial difficulties, 16% had mild behavioral and psychosocial symptoms with low-average motor and cognitive functioning, and 8% showed moderate motor and cognitive deficits, in combination with mild hyperactivity/inattention and social/ASD symptoms. Male sex, BPD, low parental education level, and parental non-European migrant status were the most important predictors

of suboptimal outcome, increasing the odds for all three suboptimal outcome profiles. In contrast, few factors could distinguish between these suboptimal profiles.

The findings indicate clearly distinct profiles of functioning in subgroups of very preterm born children, in which children differ with respect to both the severity and the type of deficits that are predominant. Motor and cognitive performance differed between the profiles mainly in terms of severity of deficits. Within subgroups, motor and cognitive difficulties co-occurred with similar levels of severity. In a review, Diamond³¹ pointed at the close interrelationship between motor and cognitive development, given the co-occurrence of motor and cognitive difficulties in a variety of developmental disorders, similar time scales of development, and overlap in brain regions activated during cognitive and motor tasks. Executive processes that rely on large-scale brain networks have been identified as an important underlying mechanism of the relation between motor and cognitive development.³² Deficits in these processes and underlying brain networks have been widely reported in very preterm born children and in a range of developmental psychopathologies,^{33,34} which may explain the co-occurrence of motor and cognitive deficits across clinical populations.

with behavioral The two profiles and psychosocial difficulties. the "behavioral/psychosocial difficulties" and "multidomain impairments" profiles, described similar levels of hyperactivity/impulsivity and peer problems. However, the "multidomain impairments" profile showed generally increased ASD symptomatology, while in the "behavioral/psychosocial difficulties" profile hyperactivity/impulsivity and peer problems cooccurred particularly with conduct and emotional problems. This suggests that the similar levels of peer relationship problems in both profiles may have different underlying mechanisms. The co-occurrence of peer, conduct, and emotional problems has been described by Van Lier et al.,³⁵ who found some evidence that externalizing problems in early childhood hamper peer relationships, resulting in internalizing problems. Moreover, peer problems, more specifically victimization by peers, worsened externalizing problems. Meta-analytic findings indeed showed that peer victimization can both precede and result from externalizing problems.³⁶ Extremely and very preterm born children are vulnerable for peer victimization which predicted later emotional problems.³⁷ Although conduct problems have not frequently been reported after very preterm birth at the group level, the present study and findings from Burnett et al.¹³ show there is a significant proportion of children with conduct problems that may affect peer relationships and emotional development.^{35,37} However, Burnett et al.¹³ showed that these problems do not necessarily co-occur. Further research on the co-occurrence of these symptoms is of interest to understand their potential interaction. The SDQ does not distinguish between hyperactivity and inattention, but these symptoms may also differ between profiles, with primarily hyperactivity in the "behavioral/psychosocial difficulties" profile and inattention in the "multidomain impairments" profile.³⁸ In sum, similar symptoms of behavioral and psychosocial problems in very preterm born children may have different underlying mechanisms and co-occurring problems in different subgroups of children and may thus require different approaches for treatment.

To facilitate early detection of problems in high-risk infants and to provide targeted prevention and intervention, it is important to understand which children are most at risk for which problems. We found a number of factors that were independently associated with suboptimal outcomes after very preterm birth, albeit with small non-significant differences in the strengths of the associations between the suboptimal outcome profiles. The odds for any of the three suboptimal profiles compared to an optimal outcome was on average 2.5 times higher for boys, 2.4 times higher for children with BPD, 1.9 times higher when parents had a low education level, and 2.5 times higher when parent(s) were non-European migrants. In a Swedish population-based study,³⁹ extremely preterm born girls outperformed boys at 2.5 years of age, while there were no sex differences for neonatal and socio-economic factors. These factors had

generally similar effects on outcomes in both sexes, with only a few sex-specific effects.³⁹ The present study also showed increased impairments in boys independent from neonatal morbidities and socio-economic factors. These findings thus suggest a specific vulnerability in boys for difficulties across developmental domains. In the general population, males have an increased risk for early-onset disorders, while females are overrepresented in adolescent-onset disorders.⁴⁰ Most research after very preterm birth has been conducted in (early) childhood. More research in adolescence and adulthood is needed to understand whether impairments after very preterm birth are characterized by an overall male preponderance or whether this is age-dependent.

When looking at birth characteristics and neonatal morbidities, BPD was the most important risk factor, being associated with all suboptimal outcome profiles. This is in line with findings from a multivariable meta-regression analysis of cognitive outcomes¹ and bivariate analysis of motor, academic, and behavioral/psychosocial outcomes.^{41,42} Given the relatively high incidence in current populations of extremely preterm born infants,⁴³ the present findings indicate that BPD is an important factor for the identification of children with an increased risk for long-term impairments and may be a key target for prevention and interventions to improve outcomes, although the exact mechanisms underlying this association remains to be elucidated. GA, SGA, and severe brain lesions increased the odds for "multidomain impairments" but not for milder domain-specific problem profiles. Receipt of breast milk at discharge did not decrease the odds for any suboptimal profile compared to a favorable outcome profile. Generally, evidence supports the beneficial effects of breast milk on neurodevelopmental outcomes after very preterm birth.^{16,44-46} However, studies in preterm and full-term children showed diminished or non-significant effects of breast milk after controlling for socioeconomic factors and parental IQ.44,47 This was also seen in the present study. When socioeconomic and sociodemographic factors were taken into account, receipt of breast milk could not distinguish very preterm born children with favorable and suboptimal outcome profiles. Another explanation for this finding may be that 47% of very preterm born infants in France received breast milk at discharge⁴⁸ of whom only 36% received breast milk at six months,⁴⁹ while associations with long-term neurodevelopmental outcomes are most pronounced with prolonged breastfeeding.^{50,51}

Low parental education level was independently associated with increased odds for any suboptimal outcome profile compared to a favorable outcome. Parental education level may affect preterm birth outcomes in multiple ways through parenting, health-related behavior before, during, and after pregnancy, access to high-quality healthcare and education, and better socio-economic position of the family and neighborhood.⁵² Independent of education level of parents, their country of birth (i.e. non-European country) was one of the most important predictors of suboptimal outcomes. Possible mechanisms include the worse position of non-European minorities on the French labor market irrespective of education,^{53,54} increased maternal mental health problems among first-generation immigrant mothers in France⁵⁵ that may be further increased in mothers of preterm children⁵⁶ and impact children's development,⁵⁷ and increased rates of unmet health care needs among minorities in France,⁵⁸ which have all been associated with perceived discrimination.⁵⁸⁻⁶⁰ Other potential mechanisms include lower attendance in preschool education programs⁶¹ and multilingualism, which has been associated with poorer cognitive outcomes after very preterm birth.⁶² Our findings remain largely inconclusive regarding more specific differences based on parental place of birth due to unprecise estimates, although outcomes were poorer in all specified minority groups. Moreover, place of birth is a proxy of ethnicity/race that may not capture diversity as covered by this broader concept. The findings nevertheless call for insight in factors contributing to the poorer outcomes of children from non-European migrants and disadvantaged socio-economic backgrounds, the needs of these families, and how to improve their access to services.

The findings should be interpreted in light of the study's limitations. The study sample, derived from a large representative population-based cohort, was representative for the very preterm population in terms of neonatal characteristics, but seemed selective in terms of social characteristics and disabilities. Given the importance of social factors for long-term outcomes, the proportions of children with suboptimal outcome profiles likely underestimate proportions and severity of impairments at the population level. However, severity was implicated by performance of a full-term reference sample, in which we also found evidence for similar forms of selection bias. This could imply that performance in both the very preterm and full-term reference sample was better than in the population. In contrast, behavioral/psychosocial symptoms were increased in our full-term reference sample compared to the total ELFE cohort,¹⁹ to a French SDQ validation study,⁶³ and to the very preterm subgroup with a favorable outcome profile. This may impact the interpretation of the severity of behavioral/psychosocial symptoms specifically, but does not affect our conclusions on which symptoms are predominant in which subgroups of very preterm born children. Another limitation is the use of a singleinstead of multi-informant approach to assess behavioral/psychosocial functioning. Moreover, diagnostic instruments are preferable over screening tools, although less feasible in large-scale national studies. Lastly, outcome profiles were associated with important perinatal and social/environmental characteristics, but did not include parental mental health problems, which are increased in the preterm population⁵⁶ and known to be associated with suboptimal child development.⁵⁷

The present findings make an important contribution to our understanding of the core deficits and co-occurrence of problems in subgroups of very preterm born children. More than half of the 5.5-year-old children (55%) had motor and cognitive problems that co-occurred with similar levels of severity. A quarter of the very preterm born children showed additional behavioral/psychosocial problems: those with mild motor and cognitive deficits experienced

mainly hyperactivity/inattention, conduct, emotional, and peer problems, while more severe motor and cognitive deficits mainly co-occurred with symptoms of hyperactivity/inattention and ASD. These findings imply that similar problems may have a different etiology in different subgroups of children and may require a different approach of intervention and support. Although the findings need replication, the information is useful for the development of targeted interventions and support that is tailored to the needs of large subgroups of children across multiple domains of functioning. Moreover, the findings suggest that general demographic, neonatal, and social/environmental factors that are available at the time of discharge may be useful for the identification of very preterm born children with an increased risk for impairments. However, these factors were associated with a general rather than domain-specific vulnerability. Further research is necessary to determine how accurately such factors can predict the risk for impairments in individual infants.

References

- Twilhaar ES, Wade RM, De Kieviet JF, Van Goudoever JB, Van Elburg RM, Oosterlaan J. Cognitive outcomes of children born extremely or very preterm since the 1990s and associated risk factors: a meta-analysis and meta-regression. JAMA Pediatr. 2018;172(4):361-367. 10.1001/jamapediatrics.2017.5323
- De Kieviet JF, Piek JP, Aarnoudse-Moens CS, Oosterlaan J. Motor development in very preterm and very low-birth-weight children from birth to adolescence: a metaanalysis. JAMA. 2009;302(20):2235-2242. 10.1001/jama.2009.1708
- Johnson S, Marlow N. Preterm birth and childhood psychiatric disorders. Pediatr Res. 2011;69(8):11-18. 10.1203/PDR.0b013e318212faa0
- Cheong JL, Anderson PJ, Burnett AC, Roberts G, Davis N, Hickey L, et al. Changing neurodevelopment at 8 years in children born extremely preterm since the 1990s.
 Pediatrics. 2017;139(6):e20164086. 10.1542/peds.2016-4086
- Moore T, Hennessy EM, Myles J, Johnson SJ, Draper ES, Costeloe KL, et al. Neurological and developmental outcome in extremely preterm children born in England in 1995 and 2006: the EPICure studies. BMJ. 2012;345:e7961. 10.1136/bmj.e7961
- Linsell L, Johnson S, Wolke D, Morris J, Kurinczuk JJ, Marlow N. Trajectories of behavior, attention, social and emotional problems from childhood to early adulthood following extremely preterm birth: a prospective cohort study. Eur Child Adolesc Psychiatry. 2019;28(4):531-542. 10.1007/s00787-018-1219-8
- Linsell L, Johnson S, Wolke D, O'Reilly H, Morris JK, Kurinczuk JJ, et al. Cognitive trajectories from infancy to early adulthood following birth before 26 weeks of gestation: a prospective, population-based cohort study. Arch Dis Child. 2018;103(4):363-370. 10.1136/archdischild-2017-313414

- Mangin KS, Horwood L, Woodward LJ. Cognitive development trajectories of very preterm and typically developing children. Child Dev. 2017;88(1):282-298.
 10.1111/cdev.12585
- Twilhaar ES, de Kieviet JF, van Elburg RM, Oosterlaan J. Academic trajectories of very preterm born children at school age. Arch Dis Child Fetal Neonatal Ed. 2019;104(4):F419-F423. 10.1136/archdischild-2018-315028
- Spittle A, Orton J, Anderson P, Boyd R, Doyle LW. Early developmental intervention programmes post-hospital discharge to prevent motor and cognitive impairments in preterm infants. Cochrane Database Syst Rev. 2012(12).
 10.1002/14651858.CD005495.pub3
- Anderson PJ, Lee KJ, Roberts G, Spencer-Smith MM, Thompson DK, Seal ML, et al. Long-term academic functioning following cogmed working memory training for children born extremely preterm: A randomized controlled trial. J Pediatr. 2018;202:92-97. e94. 10.1016/j.jpeds.2018.07.003
- 12. Ohlsson A, Jacobs SE. NIDCAP: a systematic review and meta-analyses of randomized controlled trials. Pediatrics. 2013;131(3):e881-e893. 10.1542/peds.2012-2121
- Burnett AC, Youssef G, Anderson PJ, Duff J, Doyle LW, Cheong JL, et al. Exploring the "preterm behavioral phenotype" in children born extremely preterm. J Dev Behav Pediatr. 2019;40(3):200-207. 10.1097/DBP.00000000000646
- 14. Heeren T, Joseph RM, Allred EN, O'Shea TM, Leviton A, Kuban KC. Cognitive functioning at the age of 10 years among children born extremely preterm: a latent profile approach. Pediatr Res. 2017;82(4):614-619. 10.1038/pr.2017.82
- Lean RE, Lessov-Shlaggar CN, Gerstein ED, Smyser TA, Paul RA, Smyser CD, et al.
 Maternal and family factors differentiate profiles of psychiatric impairments in very

preterm children at age 5 years. J Child Psychol Psychiatry. 2020;61(2):157-166. 10.1111/jcpp.13116

- Johnson S, Waheed G, Manktelow BN, Field DJ, Marlow N, Draper ES, et al.
 Differentiating the preterm phenotype: distinct profiles of cognitive and behavioral development following late and moderately preterm birth. J Pediatr. 2018;193:85-92.
 e81. 10.1016/j.jpeds.2017.10.002
- Ancel P-Y & Goffinet F. EPIPAGE 2: a preterm birth cohort in France in 2011. BMC
 Pediatr. 2014;14(1):97. 10.1186/1471-2431-14-97
- Charles M-A, Thierry X, Lanoe J-L, Bois C, Dufourg MN, Popa R, et al. Cohort profile: the French national cohort of children ELFE: birth to 5 years. Int J Epidemiol. 2020;49(2):368–369j. 10.1093/ije/dyz227
- Pierrat V, Marchand-Martin L, Marret S, Arnaud C, Benhammou V, Cambonie G, et al. Neurodevelopmental outcomes at 5 years among children born preterm: the EPIPAGE-2 cohort study. 2021;373:n741. 10.1136/bmj.n741
- 20. Wechsler D. Technical and interpretative manual: WPPSI-IV. NY: Pearson Inc. 2012.
- Henderson SE, Sugden D, Barnett AL. Movement Assessment Battery for Children-2. (MABC-2). Examiner's manual. 2007.
- Stone LL, Otten R, Engels RC, Vermulst AA, Janssens JM. Psychometric properties of the parent and teacher versions of the strengths and difficulties questionnaire for 4-to 12-year-olds: a review. Clin Child Fam Psychol Rev. 2010;13(3):254-274.
 10.1007/s10567-010-0071-2
- Johnson S, Hollis C, Hennessy E, Kochhar P, Wolke D, Marlow N. Screening for autism in preterm children: diagnostic utility of the Social Communication
 Questionnaire. Arch Dis Child. 2011;96(1):73-77. 10.1136/adc.2010.194795

- 24. Kruck J, Baduel S, Rogé B. SCQ manual (French version). Paris: Hogrefe France;2017.
- Ego A, Prunet C, Lebreton E, Blondel B, Kaminski M, Goffinet F, et al. Customized and non-customized French intrauterine growth curves. I-Methodology. J Gynecol Obstet Biol Reprod. 2016;45(2):155. 10.1016/j.jgyn.2015.08.009
- Jobe AH, Bancalari E. Bronchopulmonary dysplasia. Am J Respir Crit Care Med. 2001;163(7):1723-1729. 10.1164/ajrccm.163.7.2011060
- 27. Enders CK. Applied missing data analysis: Guilford press; 2010.
- Nylund KL, Asparouhov T, Muthén BO. Deciding on the number of classes in latent class analysis and growth mixture modeling: A Monte Carlo simulation study. Struct Equ Modeling. 2007;14(4):535-569. 10.1080/10705510701575396
- 29. Nylund-Gibson K, Choi AY. Ten frequently asked questions about latent class analysis. Transl Iss Psychol Sci. 2018;4(4):440. 10.1037/tps0000176
- 30. Vermunt JK. Latent class modeling with covariates: Two improved three-step approaches. Political Anal. 2010;18(4):450-469. 10.1093/pan/mpq025
- 31. Diamond A. Close interrelation of motor development and cognitive development and of the cerebellum and prefrontal cortex. Child Dev. 2000;71(1):44-56. 10.1111/1467-8624.00117
- 32. Roebers CM, Röthlisberger M, Neuenschwander R, Cimeli P, Michel E, Jäger K. The relation between cognitive and motor performance and their relevance for children's transition to school: a latent variable approach. Hum Mov Sci. 2014;33:284-297.
 10.1016/j.humov.2013.08.011
- 33. Snyder HR, Miyake A, Hankin BL. Advancing understanding of executive function impairments and psychopathology: bridging the gap between clinical and cognitive approaches. Front Psychol. 2015;6:328. 10.3389/fpsyg.2015.00328

- 34. Menon V. Large-scale brain networks and psychopathology: a unifying triple network model. Trends Cogn Sci. 2011;15(10):483-506. 10.1016/j.tics.2011.08.003
- 35. Van Lier PA, Vitaro F, Barker ED, Brendgen M, Tremblay RE, Boivin M. Peer victimization, poor academic achievement, and the link between childhood externalizing and internalizing problems. Child Dev. 2012;83(5):1775-1788. 10.1111/j.1467-8624.2012.01802.x
- 36. Reijntjes A, Kamphuis JH, Prinzie P, Boelen PA, Van der Schoot M, Telch MJ. Prospective linkages between peer victimization and externalizing problems in children: a meta-analysis. Aggress Behav. 2011;37(3):215-222. 10.1002/ab.20374
- Wolke D, Baumann N, Strauss V, Johnson S, Marlow N. Bullying of preterm children and emotional problems at school age: cross-culturally invariant effects. J Pediatr. 2015;166(6):1417-1422. 10.1016/j.jpeds.2015.02.055
- Johnson S, Kochhar P, Hennessy E, Marlow N, Wolke D, Hollis C. Antecedents of attention-deficit/hyperactivity disorder symptoms in children born extremely preterm.
 J Dev Behav Pediatr. 2016;37(4):285. 10.1097/DBP.0000000000298
- 39. Månsson J, Fellman V, Stjernqvist K, Group ES. Extremely preterm birth affects boys more and socio-economic and neonatal variables pose sex-specific risks. Acta Paediatr. 2015;104(5):514-521. 10.1111/apa.12937
- Zahn-Waxler C, Shirtcliff EA, Marceau K. Disorders of childhood and adolescence: Gender and psychopathology. Annu Rev Clin Psychol. 2008;4:275-303.
 10.1146/annurev.clinpsy.3.022806.091358
- 41. Anderson PJ, Doyle LW. Neurodevelopmental outcome of bronchopulmonary dysplasia. Semin Perinatol. 2006;30:227-232. 10.1053/j.semperi.2006.05.010

- 42. Cheong JL, Doyle LW. An update on pulmonary and neurodevelopmental outcomes of bronchopulmonary dysplasia. Semin Perinatol. 2018;42:478-484.
 10.1053/j.semperi.2018.09.013
- 43. Siffel C, Kistler KD, Lewis JF, Sarda SP. Global incidence of bronchopulmonary dysplasia among extremely preterm infants: a systematic literature review. J Matern Fetal Neonatal Med. 2021;34(11):1721-1731. 10.1080/14767058.2019.1646240
- 44. Lechner BE, Vohr BR. Neurodevelopmental outcomes of preterm infants fed human milk: a systematic review. Clin Perinatol. 2017;44(1):69-83.
 10.1016/j.clp.2016.11.004
- 45. Johnson S, Hollis C, Kochhar P, Hennessy E, Wolke D, Marlow N. Autism spectrum disorders in extremely preterm children. J Pediatr. 2010;156(4):525-531.
 10.1016/j.jpeds.2009.10.041
- 46. Belfort MB, Anderson PJ, Nowak VA, Lee KJ, Molesworth C, Thompson DK, et al. Breast milk feeding, brain development, and neurocognitive outcomes: a 7-year longitudinal study in infants born at less than 30 weeks' gestation. J Pediatr. 2016;177:133-139. 10.1016/j.jpeds.2016.06.045
- 47. Walfisch A, Sermer C, Cressman A, Koren G. Breast milk and cognitive development
 the role of confounders: a systematic review. BMJ Open. 2013;3(8):e003259.
 10.1136/bmjopen-2013-003259
- 48. Mitha A, Piedvache A, Glorieux I, Zeitlin J, Roué JM, Blondel B, et al. Unit policies and breast milk feeding at discharge of very preterm infants: The EPIPAGE-2 cohort study. Paediatr Perinat Epidemiol. 2019;33(1):59-69. 10.1111/ppe.12536
- 49. Bonnet C, Blondel B, Piedvache A, Wilson E, Bonamy AKE, Gortner L, et al. Low breastfeeding continuation to 6 months for very preterm infants: a European

multiregional cohort study. Matern Child Nutr. 2019;15(1):e12657. 10.1111/mcn.12657

- 50. Boucher O, Julvez J, Guxens M, Arranz E, Ibarluzea J, de Miguel MS, et al.
 Association between breastfeeding duration and cognitive development, autistic traits and ADHD symptoms: a multicenter study in Spain. Pediatr Res. 2017;81(3):434-442.
 10.1038/pr.2016.238
- 51. Mortensen EL, Michaelsen KF, Sanders SA, Reinisch JM. The association between duration of breastfeeding and adult intelligence. JAMA. 2002;287(18):2365-2371.
 10.1001/jama.287.18.2365
- 52. Wolke D. Is social inequality in cognitive outcomes increased by preterm birth-related complications? JAMA Netw Open. 2019;2(5):e192902-e192902.
 10.1001/jamanetworkopen.2019.2902
- 53. Langevin G, Masclet D, Moizeau F, Peterle E. Ethnic gaps in educational attainment and labor-market outcomes: evidence from France. Educ Econ. 2017;25(1):84-111.
 10.1080/09645292.2016.1183591
- 54. Meurs D, Pailhé A, Simon P. The persistence of intergenerational inequalities linked to immigration: Labour market outcomes for immigrants and their descendants in France. Population. 2006;61(5):645-682. 10.3917/POPE.605.0645
- 55. El-Khoury F, Sutter-Dallay A-L, Panico L, Charles M-A, Azria E, Van der Waerden J, et al. Women's mental health in the perinatal period according to migrant status: the French representative ELFE birth cohort. Eur J Public Health. 2018;28(3):458-463.
 10.1093/eurpub/cky008
- 56. Yaari M, Treyvaud K, Lee KJ, Doyle LW, Anderson PJ. Preterm birth and maternal mental health: longitudinal trajectories and predictors. J Pediatr Psychol. 2019;44(6):736-747. 10.1093/jpepsy/jsz019

- 57. Kingston D, Tough S. Prenatal and postnatal maternal mental health and school-age child development: a systematic review. Matern Child Health J. 2014;18(7):1728-1741. 10.1007/s10995-013-1418-3
- 58. Rivenbark JG, Ichou M. Discrimination in healthcare as a barrier to care: experiences of socially disadvantaged populations in France from a nationally representative survey. BMC Public Health. 2020;20(1):1-10. 10.1186/s12889-019-8124-z
- 59. Meurs D. Employment and Wages of Immigrants and Descendants of Immigrants: Measures of Inequality and Perceived Discrimination. Trajectories and Origins: Survey on the Diversity of the French Population: Springer; 2018. 10.1007/978-3-319-76638-6_4
- Missinne S, Bracke P. Depressive symptoms among immigrants and ethnic minorities:
 a population based study in 23 European countries. Soc Psychiatry Psychiatr
 Epidemiol. 2012;47(1):97-109. 10.1007/s00127-010-0321-0
- 61. Organisation for Economic Co-operation and Development. Immigrant students at school: Easing the journey towards integration: OECD Publishing; 2015.
 10.1787/20776829
- 62. Van Veen S, Remmers S, Aarnoudse-Moens C, Oosterlaan J, van Kaam A, van Wassenaer-Leemhuis A. Multilingualism was associated with lower cognitive outcomes in children who were born very and extremely preterm. Acta Paediatr. 2019;108(3):479-485. 10.1111/apa.14516
- Shojaei T, Wazana A, Pitrou I, Kovess V. The strengths and difficulties questionnaire: validation study in French school-aged children and cross-cultural comparisons. Soc Psychiatry Psychiatr Epidemiol. 2009;44(9):740-747. 10.1007/s00127-008-0489-8

64. Blondel B, Lelong N, Kermarrec M, Goffinet F. Trends in perinatal health in France from 1995 to 2010. Results from the French National Perinatal Surveys. J Gynecol Obstet Biol Reprod. 2012;41(4):e1-e15. 10.1016/j.jgyn.2012.04.01

Supplemental material

Table S1: Percentage of Cases in Study Sample (N=1977) with Missing Values for Each

Variable Included as Indicator in the Latent Profile Analysis or as Predictor in the Multiple

Multinomial Logistic Regression Model

| | % of missing data | | |
|-------------------------------|-------------------|--|--|
| Indicators | | | |
| MABC-II | | | |
| Manual dexterity | 3.2 | | |
| Aiming and catching | 3.2 | | |
| Balance | 4.8 | | |
| WPPSI-IV | | | |
| Verbal comprehension | 1.8 | | |
| Visuospatial abilities | 1.6 | | |
| Fluid reasoning | 1.8 | | |
| Working memory | 2.0 | | |
| Processing speed | 2.2 | | |
| SDQ | | | |
| Hyperactivity/inattention | 0.5 | | |
| Conduct problems | 0.4 | | |
| Emotional problems | 0.6 | | |
| Peer problems | 0.6 | | |
| SCQ | | | |
| Communication | 3.2 | | |
| Interaction | 1.6 | | |
| Repetitive behavior | 1.4 | | |
| Predictors | | | |
| Sex | 0.0 | | |
| Gestational age | 0.0 | | |
| Small for gestational age | 0.0 | | |
| Bronchopulmonary dysplasia | 1.7 | | |
| Brain lesions | 1.4 | | |
| Late onset sepsis | 1.3 | | |
| Breast milk at discharge | 5.9 | | |
| Parental education level | 6.4 | | |
| Parent(s) born outside Europe | 0.4 | | |
| Parent(s) without employment | 5.6 | | |
| Single parenthood | 5.9 | | |

| | Full-term reference sample present study (N=592) | General population sample (N=14903) ^a |
|--|--|--|
| Male sex | 53.6 | 52.3 |
| Single parenthood at time of birth | 6.1 | 7.3 |
| Mothers born outside Europe | 15.8 | 14.3 |
| Maternal education level at time of birth, <i>high school or lower</i> | 43.3 | 48.2 |

Table S2: Characteristics of Full-Term Reference Sample and General Population Sample

Note: Data are presented as percentages. For the full-term reference sample, these percentages were weighted to increase the representativeness of the sample (see Charles et al.¹⁸). a. Data were derived from the French National Perinatal Survey 2010, which comprised all births in metropolitan France at a gestational age of ≥ 22 weeks and with a birth weight ≥ 500 grams between March 15-28, 2010 (see Blondel et al.⁶⁰).

Table S3: Model Fit Statistics

| | | | | | | | | Class | propor | tions | |
|--------------------|----------------|---------|-------|-------|----------------------|------------------------------|-----|-------|--------|-------|----|
| Number of profiles | Log-likelihood | Entropy | BIC | aBIC | LMR, <i>p</i> -value | Classification probabilities | 1 | 2 | 3 | 4 | 5 |
| 2 | -39528 | 0.8 | 79405 | 79259 | < 0.001 | 0.92-0.97 | 72% | 28% | | | |
| 3 | -39009 | 0.8 | 78489 | 78292 | 0.02 | 0.90-0.92 | 8% | 51% | 41% | | |
| 4 | -38625 | 0.8 | 77841 | 77593 | 0.02 | 0.85-0.91 | 8% | 31% | 45% | 16% | |
| 5 | -38420 | 0.8 | 77553 | 77255 | 0.11 | 0.79-0.92 | 7% | 15% | 31% | 42% | 4% |

Note: BIC, Bayesian Information Criterion; aBIC, sample-size adjusted Bayesian Information Criterion; LMR, Lu-Mendell-Rubin likelihood-ratio test. Lower BIC and aBIC indicate improved model fit and an LMR *p*-value <0.05 indicates improved model fit compared to the model with one profile less.

| | Favorable outcome | Behavioral/ psychosocial problems | Motor/ cognitive problems | Multidomain impairments |
|---------------------------------------|----------------------|---|---------------------------------|----------------------------|
| Demographic characteristics | | | | |
| Male sex | 44.9 | 61.8 | 57.4 | 60.2 |
| Age at assessment, years, M (SD) | 5.6 (0.2) | 5.6 (0.2) | 5.6 (0.2) | 5.6 (0.2) |
| Neonatal characteristics | | | | |
| Gestational age, weeks, M (SD) | 29.1 (1.8) | 29.0 (1.8) | 28.7 (1.9) | 28.2 (2.0) |
| Pirth weight argue $M(SD)$ | 1259.0 | 1233.7 | 1186.2 | 1068.4 |
| Birth weight, grams, M (SD) | (330.0) | (347.8) | (356.1) | (329.1) |
| Small for gestational age | 34.1 | 37.6 | 37.3 | 44.5 |
| Multiple birth | 35.4 | 26.2 | 35.2 | 23.5 |
| Breast milk at discharge | 55.9 | 48.0 | 54.1 | 38.6 |
| Moderate/severe | 8.0 | 13.0 | 14.8 | 23.3 |
| bronchopulmonary dysplasia | 8.0 | 15.0 | 14.0 | 25.5 |
| Severe brain lesions | 3.7 | 3.4 | 6.4 | 9.9 |
| Late onset sepsis | 17.9 | 19.8 | 24.9 | 34.5 |
| Parental characteristics at 5.5 years | | | | |
| Parental education level | | | | |
| High school or lower | 27.1 | 47.1 | 42.6 | 57.3 |
| Post-secondary or short tertiary | 26.6 | 27.1 | 25.0 | 24.8 |
| education | 20.0 | 27.1 | 23.0 | 24.0 |
| Bachelor degree or higher | 46.2 | 25.8 | 32.4 | 17.9 |
| Parent(s) without employment | 32.3 | 44.8 | 45.5 | 67.2 |
| Parental place of birth | | | | |
| Metropolitan France | 77.5 | 63.7 | 66.2 | 55.2 |
| French overseas territories | 3.9 | 7.6 | 4.9 | 10.8 |
| Other European country | 2.9 | 2.7 | 2.7 | 1.9 |
| Maghreb country | 6.8 | 12.0 | 12.0 | 10.5 |
| Other African country | 5.2 | 8.0 | 9.5 | 12.2 |
| Other country | 3.7 | 6.0 | 4.7 | 9.4 |
| Single parenthood | 11.0 | 15.3 | 14.6 | 17.7 |
| Disability at 5.5 years | | | | |
| Cerebral palsy ^a | 1.4 | 4.1 | 7.8 | 19.6 |
| Moderate/severe neurosensory | 0.5 | 15 | 2.2 | 75 |
| impairment ^b | 0.5 | 1.5 | 2.2 | 7.5 |
| Motor impairment ^c | 0.6 | 12.2 | 21.7 | 66.6 |
| Cognitive impairment ^d | 0.1 | 4.7 | 15.5 | 88.4 |

Table S4: Characteristics of the Subgroups According to Outcome Profile

Note: Values are percentages unless otherwise indicated. Percentages, means (M), and standard deviations (SD) were weighted according to sampling weights. ^a Any level of severity (Gross Motor Function Classification System level 1 or higher). ^b Binocular visual acuity <3.2/10 and/or uni- or bilateral hearing loss >40 dB not or partially corrected with hearing aids. ^c Total score Movement Assessment Battery for

Children II $<5^{\text{th}}$ percentile of the full-term sample. ^d Full-scale IQ >2 SD below the mean of the full-term sample.

Table S5: Odds Ratios (95% Confidence Interval) for the Three Suboptimal Outcome Profiles as Opposed

| | Behavioral/psychosocial difficulties | Motor/cognitive deficits | Multidomain impairments |
|---|--------------------------------------|-----------------------------|----------------------------|
| Parental place of birth | | | |
| Metropolitan France or other European country | reference | reference | reference |
| French overseas territory | 2.78 (1.36, 5.68) | 1.51 (0.76, 3.00) | 4.94 (2.33, 10.47) |
| Maghreb country | 2.64 (1.48, 4.71) | 2.46 (1.48, 4.11) | 2.36 (1.14, 4.88) |
| Other African country | 2.56 (1.16, 5.63) | 2.92 (1.50, 5.65) | 4.32 (1.94, 9.64) |
| Other country | 2.42 (1.05, 5.58) | 1.75 (0.85, 3.63) | 5.24 (2.33, 11.80) |

to a Favorable Outcome Profile According to Parental Place of Birth

Note: Odds ratios were derived from a multivariable multinomial logistic regression model (imputed) including the same variables as shown in Figure 3: male sex, gestational age, small for gestational age, bronchopulmonary dysplasia, severe brain lesions, late onset sepsis, breastmilk at discharge, parental education level, parent(s) without employment, single parenthood.