

Influence of infant feeding patterns over the first year of life on growth from birth to 5 years

Aisha Betoko, Sandrine Lioret, Barbara Heude, Regis Hankard, Sophie Carles, Anne Forhan, Nolwenn Regnault, Jérémie Botton, Marie A. Charles, Blandine de Lauzon-Guillain

▶ To cite this version:

Aisha Betoko, Sandrine Lioret, Barbara Heude, Regis Hankard, Sophie Carles, et al.. Influence of infant feeding patterns over the first year of life on growth from birth to 5 years: Feeding patterns and growth in early childhood. International Journal of Pediatric Obesity, 2017, 12, pp.94-101. 10.1111/ijpo.12213. inserm-02093112

HAL Id: inserm-02093112 https://inserm.hal.science/inserm-02093112

Submitted on 8 Apr 2019

HAL is a multi-disciplinary open access archive for the deposit and dissemination of scientific research documents, whether they are published or not. The documents may come from teaching and research institutions in France or abroad, or from public or private research centers.

L'archive ouverte pluridisciplinaire **HAL**, est destinée au dépôt et à la diffusion de documents scientifiques de niveau recherche, publiés ou non, émanant des établissements d'enseignement et de recherche français ou étrangers, des laboratoires publics ou privés.

Influence of infant feeding patterns over the first year of life on growth from birth to 5 y

Aisha Betoko^{1,2}, Sandrine Lioret^{1,2}, Barbara Heude^{1,2}, Régis Hankard^{3,4,5}, Sophie Carles^{1,2}, Anne Forhan^{1,2}, Nolwenn Regnault^{1,2}, Jérémie Botton^{1,6}, Marie Aline Charles^{1,2}, Blandine de Lauzon-Guillain^{1,2}; on behalf of the EDEN mother-child cohort study group.

¹ INSERM, UMR1153 Epidemiology and Biostatistics Sorbonne Paris Cité Center (CRESS), ORCHAD Team, Paris, F-75014 France.

² Paris Descartes University France.

³ Inserm, UMR 1069, Tours, F-37000, France.

⁴ CHU Tours, Tours, F-37000, France.

⁵ Université François Rabelais, Tours, F-37000, France.

⁶ Univ. Paris Sud, Faculty of Pharmacy, Châtenay-Malabry, F-94807, France

Running title: Feeding patterns and growth in early childhood

Keywords: Feeding patterns - Infancy - Preschool children - growth -Birth cohort.

Author list for indexing: Betoko, Lioret, Heude, Hankard, Carles, Forhan, Regnault, Botton, Charles, de Lauzon-Guillain

Members of the EDEN Mother-Child Cohort Study Group: I. Annesi-Maesano, JY.
Bernard, J. Botton, M.A. Charles, P. Dargent-Molina, B. de Lauzon-Guillain, P. Ducimetière,
M. de Agostini, B. Foliguet, A. Forhan, X. Fritel, A. Germa, V. Goua, R. Hankard, B. Heude,
M. Kaminski, B. Larroque[†], N. Lelong, J. Lepeule, G. Magnin, L. Marchand, C. Nabet, F.
Pierre, R. Slama, M.J. Saurel-Cubizolles, M. Schweitzer, O. Thiebaugeorges.

Corresponding author

de Lauzon-Guillain Blandine,

INSERM U1153 – Eq 6 ORCHAD

16 av. Paul Vaillant Couturier, 94807 Villejuif Cedex, FRANCE

Tel: +33145595019; Fax: +33147269454; E-mail: <u>blandine.delauzon@inserm.fr</u>

Abbreviations used: CF (Complementary foods), EDEN (Study of pre- and early postnatal determinants of child health and development), FFQ (Food frequency questionnaire), PCA (principal component analysis)

1

What is already known about this subject

- While meta-analyses reported small protective effects of breastfeeding on obesity risk,
 residual confounding remained an issue.
- Whereas breastfeeding and complementary feeding practices are strongly related, they
 are often analyzed as independent determinants of growth.

6 What this study adds

- A feeding pattern characterized by "Long breastfeeding, later main meal food
 introduction and use of home-made foods" is related to slower height and weight
 growth during the first year and faster height and weight growth from 1 to 5 years, but
 these associations were mostly driven by breastfeeding duration
- A feeding pattern characterized by "Later dairy products introduction and use of
 ready-prepared baby foods" is related to a faster height growth from 1 to 3 years.

13

15 Abstract

Objectives: As early-life feeding experiences may influence later health, we aimed to 16 examine relations between feeding patterns over the first year of life and child's growth in the 17 first 5 years of life. Methods: Our analysis included 1022 children from the EDEN mother-18 child cohort. Three feeding patterns were previously identified, i.e. "Later dairy products 19 introduction and use of ready-prepared baby foods" (Pattern-1), "Long breastfeeding, later 20 main meal food introduction and use of home-made foods" (Pattern-2), "Use of ready-21 prepared adult foods" (Pattern-3). Associations between the feeding patterns and growth 22 (weight, height and BMI) were analyzed by multivariable linear regressions. Anthropometric 23 24 changes were assessed by the final value adjusted for the initial value. **Results**: Even though infant feeding patterns were not related to anthropometric measurements at 1, 3 and 5 y, high 25 scores on pattern-1 were associated with higher 1-3 y weight and height changes. High scores 26 27 on pattern-2 were related to lower 0-1y weight and height changes, higher 1-5 y weight and height changes but not to BMI changes, after controlling for a wide range of potential 28 29 confounding variables including parental BMI. Scores on pattern-3 were not significantly related to growth. Additional adjustment for breastfeeding duration reduced the strength of the 30 associations between pattern-2 and growth but not those between pattern-1 and height growth. 31 32 **Conclusion**: Our findings emphasize the relevance of considering infant feeding patterns including breastfeeding duration, age of complementary foods introduction as well as type of 33 foods used when examining effects of early infant feeding practices on later health. 34

36 Introduction

The early programming hypothesis suggests that exposures during fetal and early postnatal 37 life influence infant development and can cause adaptive and permanent changes in 38 physiology and metabolism (1). The perinatal period has been proposed as a critical period for 39 obesity development (2). Early determinants of obesity include early growth trajectories, 40 maternal smoking and maternal weight gain during pregnancy (3). Food intake represents the 41 main determinant of the modified early weight gain as, contrary to energy intake, energy 42 expenditure differences in 3-mo infants are not related to body size at one year (4). Infant diet 43 over the first year of life is characterized by a milk feeding period followed by a progressive 44 transition to complementary foods (CF). Recent findings showed that dietary patterns emerge 45 46 in early infancy (5), are likely to track into later childhood (6) and are difficult to change once established (7). Besides, early-life feeding experiences contribute to later dietary preferences 47 and habits onset (8, 9). 48

In the literature, milk feeding and timing of introduction of complementary foods have often 49 been examined as independent determinants of later obesity. In recent years, much of the 50 research has concentrated on breastfeeding. A protective effect of breastfeeding on risk of 51 childhood obesity has been suggested in a number of epidemiologic studies and meta-analyses 52 have summarized the evidence (10). While they reported small protective effects of 53 breastfeeding for obesity risk, residual confounding remained an issue, and heterogeneity 54 55 between the included studies was highlighted. Moreover, the only trial on breastfeeding promotion did not underline any protective effect on overweight in children (11). The effects 56 of complementary feeding practices on growth have been less studied and there is no clear 57 and consistent association reported with obesity in childhood (12). In practice, breastfeeding 58 and complementary feeding practices are not independent (13, 14) and both are likely to be 59

60 related with growth (15). There is therefore a need to consider a more comprehensive 61 approach of feeding practices and food intake over the first year of life. The use of an 62 exploratory multidimensional approach to identify infant feeding patterns is interesting as it 63 allows to characterize feeding practices in a global manner, capturing the effects related to 64 each of the practices, but also accounting for their existing covariations.

The aim of the present study was to examine relations between infant feeding patterns over the first year of life derived by principal component analysis and anthropometric changes in the first five years of life.

68 Material and methods

69 *Study population*

The EDEN mother-child study is a prospective cohort aiming to assess pre- and post-natal 70 determinants of child growth, development and health and it has been described elsewhere 71 (16). In brief, 2002 pregnant women were recruited in two French university hospitals, before 72 24 weeks of amenorrhea. Exclusion criteria were multiple pregnancies, known diabetes prior 73 74 to pregnancy, illiteracy, planning to move outside the region in the next three years. The study was approved by the Ethics Committee of the University Hospital of Kremlin-Bicêtre on 75 December 12, 2002 and data files were declared to the National Committee for Processed 76 Data and Freedom. Written consent was obtained from both parents (16). 77

78 Infant feeding patterns

Infant feeding patterns were previously identified using principal component analysis (PCA)
which included data on breastfeeding duration, age of introduction to 14 complementary
foods, type of food (ready-prepared baby-food or adult food or home made) used at 12

months (17). Three feeding patterns were characterized: pattern-1, labelled 'Later dairy 82 products introduction and use of ready-prepared baby foods', pattern-2, labelled 'Long 83 breastfeeding, later main meal food introduction and use of home-made foods', and pattern-3, 84 labelled 'Use of ready-prepared adult foods'. For a given pattern, a score was calculated at 85 the individual level, a higher score indicating a higher adherence to that particular pattern. A 86 1-SD increase in the score of pattern-1 corresponded on average to three weeks increase in 87 breastfeeding duration, three weeks delay in dairy products introduction, two weeks delay in 88 cheese introduction and a three times more frequent use of ready-prepared baby fruit and 89 vegetables purees at 12 months. A 1-SD increase in the score of pattern-2 corresponded on 90 91 average to eight weeks increase in breastfeeding duration, three weeks delay in fruit, vegetables and meat introduction, four weeks delay in fish introduction and a four times more 92 frequent use of home-made fruit and vegetables purees at 12 months. A 1-SD increase in the 93 score of pattern-3 corresponded on average to two times more frequent use of adult's dairy 94 products and vegetables purees and two times less frequent use of baby dairy products, home-95 made soups, main meals made from fresh meat and fish at 12 months. 96

97 *Child's growth*

At each clinical examination, child's weight and height were measured. In between, weight and height data were collected from self-administered EDEN questionnaires and from measurements noted in the child's health booklet by health professionals. Children had on average 22 weight measurements (interquartile range 16–26) from birth to 5–6 years. Individual growth curves of weight and height were obtained using the Jenss growth curve model (18). This method allows parameters on individual growth patterns to be predicted, such as weight, height and BMI at any age (18). We used the predicted values of height and BMI at birth, 1 y, 3 y and 5 y, weight at 1 y, 3 y and 5 y and observed values of weight atbirth.

107 *Study sample*

Of the 2 002 recruited women, 96 were excluded because they left the study upon delivery for personal reasons, 4 because of intra-uterine death, 3 because they delivered outside the study hospitals. Birth weight was available for 1 899 newborns. Weight and height individual growth curves were obtained among 1763 children. Due to the late introduction of the questionnaire inquiring about type of food used at 12 months, feeding patterns scores could be derived only for 1 022 infants.

When compared to the 1022 included, the 980 excluded children had slightly lower birth weight and gestational age (3,255g vs. 3,299g, p=0.06; 39.1 vs. 39.4 weeks, p<0.001). The mothers of the excluded children were younger (29.0 vs. 29.9 years old, p<0.001), more often multiparous (58% vs. 53%, p=0.02) and had lower social conditions (46% vs. 60% university degree, p<0.001 and 24% vs. 11% with family income <1501€/month, p<0.001). There was no significant difference for maternal pre-pregnancy BMI (p=0.15), birth length (p=0.46) and newborn's sex (p=0.17).

121 Statistical analysis

Multivariable linear regression models were used to examine the associations between child's weight, height and BMI at ages 1, 3 and 5 years respectively and the feeding patterns scores adjusted for parental (maternal age, education, and employment status, maternal smoking during pregnancy, family income, parity, and parental BMI and height) and child (gestational age, sex and child care attendance) characteristics. The effect of the feeding patterns on the change in anthropometric measurements, from birth to 1 year, from 1 to 3 years and from 3 to 5 years, was estimated with the final value as the outcome, adjusted for the initial value and other potential confounders. Additional multivariable regression models were run to test the independent effect of breastfeeding: we first regressed infant feeding pattern scores on breastfeeding duration and used the residuals as a new variable along with breastfeeding duration in the models. This allowed studying the independent effect of feeding scores, adjusted for breastfeeding duration, and breastfeeding duration on growth.

134 Missing data on covariates were handled as follows: the modal class value was imputed when the percentage of missing values was lower than 5%, (maternal education, BMI and smoking 135 status, family income, parity). Otherwise, individuals with missing values were grouped into a 136 137 separate category (paternal BMI, childcare attendance). To assess the potential impact of these missing measurements, we conducted multiple imputations as a sensitivity analysis. We 138 assumed that data were missing at random and generated five independent datasets using the 139 140 Markov Chain Monte Carlo method (SAS MI procedure, NIMPUTE option, Yuan 2000), and then calculated pooled effect estimates (SAS MIANALYSE procedure). These sensitivity 141 142 analyses were run on the sample with data on infant feeding pattern (n=1022) but also on the sample without exclusion of missing data on infant feeding pattern (n=1763). 143

144 All analyses were conducted using SAS software version 9.3 (SAS Institute, Inc., Cary, NC).

145 A p-value<0.05 was considered statistically significant.

146 **Results**

- 147 Mothers were on average 29.9 years old and approximately 47% were primiparous (**Table 1**).
- More than half of the mothers had a university degree. The mean birth weight was 3,299 gand 4.1% of the infants were born preterm (<37 weeks).
- The associations between the infant feeding patterns and anthropometrics at 1, 3 or 5 y, and changes from birth to 5 y are depicted in **Figures 1** and **2** respectively. The infant feeding

pattern-1 was neither significantly related to child's weight at 1, 3 or 5 y, nor to weight 152 change from birth to 1 y or from 3 to 5 y. It was positively related to weight change from 1 to 153 3 y (p=0.045). However, this association was no longer significant when looking at the 154 patterns residuals adjusted for any breastfeeding duration. The infant feeding pattern-2 was 155 not related to weight at 1 y, 3 or 5 y, but was negatively related to weight change from birth to 156 1 y. It was positively related to weight gain from 1 to 3 y and from 3 to 5 y. These 157 associations also disappeared when looking at the feeding patterns residuals adjusted for 158 159 breastfeeding duration, but in these models, breastfeeding duration was negatively related to weight change from birth to 1 y and positively related to weight change from 1 to 3 y, and 160 from 3 to 5 y. The infant feeding pattern-3 was not associated with child's weight or weight 161 changes during the first 5 y of life. 162

We found similar associations between infant feeding patterns and child's height or height changes during the first 5 y of life, to the exception that the association between the infant feeding pattern-1 residuals and height change from 1 to 3 y remained significant after adjustment for breastfeeding duration.

None of the infant feeding patterns was related to child's BMI from 1 to 5 y or to BMI change from birth to 5 y. This was not modified by additional adjustment for any breastfeeding duration. However, breastfeeding duration, after adjustment for the residuals of other feeding practices, was negatively related to BMI change from birth to 1 y, positively from 1 to 3 y, and no longer associated from 3 to 5 y.

We obtained very similar results in analyses based on multiple imputation of missing data. In the sample with data on infant feeding patterns (n=1022), the differences between nonimputed and imputed effect size were less than 0.01 points for all adjusted-estimates. In the larger sample (n=1763), where missing data on infant feeding patterns were also imputed, results were very similar but the association between infant feeding pattern-2 and height change from 1 to 3 y remained significant after adjustment for any breastfeeding duration (β [95%CI] = 0.11 [0.01;0.20]).

179 **Discussion**

Infant feeding patterns were not significantly related to anthropometric measurements at 1, 3 and 5 y, but they were related to height and weight growth both during the first year and from 1 to 3 years. High scores on infant feeding pattern characterized by *long breastfeeding, later main meal food introduction and use of home-made foods* were related to significant lower 0-1 years and higher 1-3 years or 3-5 years increase in weight and height. This specific growth pattern was explained by the long breastfeeding duration. None of the feeding patterns was related to a significant BMI change.

In the literature, it has been shown that growth in the first year of life differs according to milk 187 feeding mode. Indeed, compared to formula-fed infants, breastfed infants show slower weight 188 and length gains from the 3rd month to the 12th month of life (19) and lower BMI at 1 year of 189 age (20, 21). As in a previous paper (17), birth weight was related to none of the three infant 190 feeding patterns, associations found with 0-1 year growth were not assumed to reflect 191 association with birth size. Studies that examined the influence of breastfeeding on BMI 192 trajectories tend to show that the protective effect found in infancy disappeared in toddlerhood 193 (20) and then reappeared later in childhood (22, 23). Most meta-analyses suggested a 194 protective effect of breastfeeding on childhood obesity (10, 24) but the effect was of small 195 magnitude (25) and the meta-analyses also underlined that potential residual confounding 196 197 cannot be excluded. Breastfeeding promotion interventions were related to a modest reduction in BMI or weight-for-height z-scores in childhood (26). The large randomized trial conducted 198

in Belarusia did not show any protective effect of exclusive breastfeeding on obesity at 11.5years (11).

Few studies have examined the effects of timing of CF introduction on growth and suggested, 201 consistent with our study, small and transient effects on early growth that were no longer 202 apparent by 2 years of age (27). Interestingly, Wilson et al (28) reported an increased 203 percentage body fat in 7-year-old children among children introduced early to CF, Seach et al 204 (29) found that delayed CF introduction was associated with reduced odds of being 205 overweight/obese at 10 years of age and Schack-Nielsen et al (21) showed a decrease of the 206 risk of overweight at age 42 years with increasing age at CF introduction despite no effect on 207 208 weight in infancy. Therefore, there may be a transient effect in infancy and re-emergence of 209 associations later in childhood. In our study, both longer breastfeeding and delayed introduction of complementary food characterized the second infant feeding pattern. It would 210 be of interest to test the association between these feeding practices and overweight/obesity 211 risk after the adiposity rebound, occurring around 6 y of age, as well as during puberty. 212 213 However, a causal link between infant feeding pattern and a latent obesity effect will be 214 difficult to establish.

A major strength of our study was the population-based cohort, with mothers being followed 215 up from the third trimester of pregnancy onwards, the carefully collected and modelized data 216 on growth and information about a large number of possible confounders such as parental 217 218 characteristics. The use of feeding patterns derived from PCA allowed us to account for breastfeeding and complementary feeding practices over the first year of life simultaneously. 219 The PCA-derived infant feeding patterns were related to growth. However, additional 220 adjustment highlighted that some associations, especially those between pattern-2 and growth, 221 were more strongly related to breastfeeding than to the other pattern-specific feeding 222

practices, whereas associations between pattern-1 and growth were less impaired by the additional adjustment for breastfeeding. This emphasizes the need to consider all infant feeding practices over the first year of life when examining effects of early infant feeding practices on later growth.

Our study has however some limitations. Because PCA is a data-driven approach, patterns 227 identified in our cohort might not be reproducible in other populations, and therefore limit 228 replication of results in other studies. The EDEN population is not representative of the 229 French general population. Compared to the French national perinatal survey carried out in 230 2003 (30), women included in EDEN study were slightly older, more educated and more 231 232 often employed. Infants born premature or with a low birth weight were also more likely to be 233 lost to follow-up. However, we believe that the relationships observed are of interest for the 234 general population of healthy infants born in France from middle class parents.

235 Conclusion

In our study, early feeding practices characterized by 'Long breastfeeding, later main meal 236 food introduction and use of home-made foods' were related to slower growth over the first 237 year and faster growth from 1 to 5 year, whereas early feeding practices characterized by 238 "Later dairy products introduction and use of ready-prepared baby foods" were related to 239 faster growth from 1 and 3 years. The potential effects of early feeding practices on later risk 240 of overweight and obesity may be mediated, at least in part, through an early programming of 241 later dietary habits, as we previously demonstrated that early feeding practices are associated 242 with diet in childhood (8, 6). 243

245 Funding

We acknowledge all funding sources for the EDEN study: Fondation pour la Recherche 246 Médicale (FRM), French Ministry of Research: Federative Research Institutes and Cohort 247 Program, INSERM Human Nutrition National Research Program, and Diabetes National 248 Research Program (through a collaboration with the French Association of Diabetic Patients 249 (AFD)), French Ministry of Health, French Agency for Environment Security (AFSSET), 250 French National Institute for Population Health Surveillance (InVS), Paris-Sud University, 251 French National Institute for Health Education (INPES), Nestlé, Mutuelle Générale de 252 l'Education Nationale (MGEN), French speaking association for the study of diabetes and 253 metabolism (ALFEDIAM), National Agency for Research (ANR non thematic program), 254 National Institute for Research in Public health (IRESP: TGIR cohorte santé 2008 program). 255 The research leading to these results has received funding from the European Community's 256 Seventh Framework Program (FP7/ 2007-2013) under the grant agreement n°FP7-245012-257 HabEat and from the National Agency for Research (ANR Social determinants of health 258 program) under the grant agreement n°ANR-12-DSSA-0001 (SOFI project). Aisha Betoko 259 was supported by a research grant from the French Ministry for Higher Education and 260 261 Research.

262 Conflict of Interest Statement: None of the authors have any financial relationships or263 conflict of interest related to this work to disclose.

Acknowledgements: We thank the heads of the maternity units, the investigators and all the women who participated in the surveys.

266 Contributors: The EDEN mother-child Study Group, coordinated by MAC and BH, was267 responsible for study design and data collection. MAC and BLG were involved in all aspects

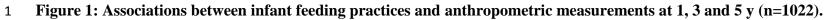
from study conception to manuscript writing. AB and AF participated in data management for the present analyses. AB analyzed and interpreted the data and wrote the initial draft of the manuscript. SL, BH, SC, RH, NR, JB and all the co-authors critically reviewed all sections of the text for important intellectual content. MAC is the guarantor of the study. All authors had full access to all of the data in the study and can take responsibility for the integrity of the data and the accuracy of the data analysis. All the authors read and approved the final version of the paper.

References

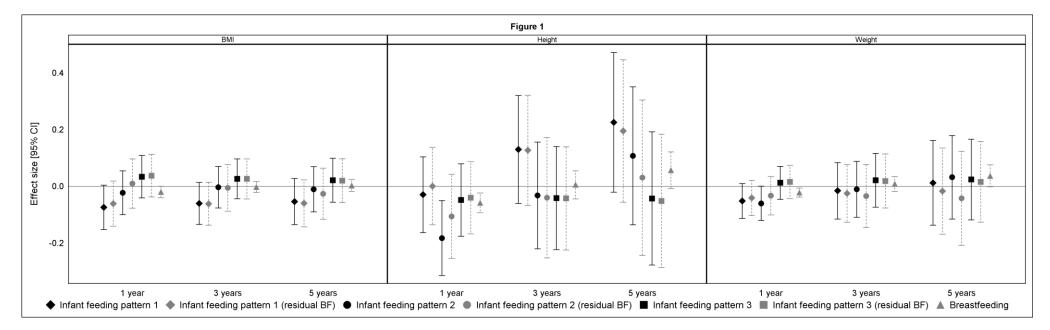
- 1. Koletzko B. Early nutrition and its later consequences: new opportunities. *Advances in Experimental Medicine and Biology* 2005; **569**, 1-12.
- 2. Dietz WH. Periods of risk in childhood for the development of adult obesity—what do we need to learn? *The Journal of nutrition* 1997; **127**, 1884S-1886S.
- 3. Brisbois TD, Farmer AP and McCargar LJ. Early markers of adult obesity: a review: Early markers of obesity. *Obesity Reviews* 2012; **13**, 347-367.
- 4. Stunkard AJ, Berkowitz RI, Stallings VA and Schoeller DA. Energy intake, not energy output, is a determinant of body size in infants. *Am J Clin Nutr* 1999; **69**, 524-30.
- 5. Smithers LG, Brazionis L, Golley RK, *et al.* Associations between dietary patterns at 6 and 15 months of age and sociodemographic factors. *Eur J Clin Nutr* 2012.
- 6. Lioret S, Betoko A, Forhan A, *et al*. Dietary patterns track from infancy to preschool age: cross-sectional and longitudinal perspectives. *J Nutr* 2015; **145**, 775-82.
- 7. Shaikh AR, Yaroch AL, Nebeling L, Yeh MC and Resnicow K. Psychosocial predictors of fruit and vegetable consumption in adults a review of the literature. *Am J Prev Med* 2008; **34**, 535-543.
- 8. de Lauzon-Guillain B, Jones L, Oliveira A, *et al*. The influence of early feeding practices on fruit and vegetable intake among preschool children in 4 European birth cohorts. *Am J Clin Nutr* 2013; **98**, 804-12.
- 9. Mennella JA and Ventura AK. Early feeding: setting the stage for healthy eating habits. *Nestlé Nutrition Workshop Series. Paediatric Programme* 2011; **68**, 153-163; discussion 164-168.
- 10. Victora CG, Bahl R, Barros AJ, *et al*. Breastfeeding in the 21st century: epidemiology, mechanisms, and lifelong effect. *Lancet* 2016; **387**, 475-90.
- 11. Martin RM, Patel R, Kramer MS, *et al*. Effects of promoting longer-term and exclusive breastfeeding on adiposity and insulin-like growth factor-I at age 11.5 years: a randomized trial. *JAMA* 2013; **309**, 1005-13.
- 12. Moorcroft KE, Marshall JL and McCormick FM. Association between timing of introducing solid foods and obesity in infancy and childhood: A systematic review. *Maternal & Child Nutrition* 2011; **7**, 3-26.
- 13. Scott JA, Binns CW, Graham KI and Oddy WH. Predictors of the early introduction of solid foods in infants: results of a cohort study. *BMC Pediatr* 2009; **9**, 60.
- 14. Wright CM. Why are babies weaned early? Data from a prospective population based cohort study. *Arch Dis Child* 2004; **89**, 813-816.
- 15. Baker JL, Michaelsen KF, Rasmussen KM and Sorensen TI. Maternal prepregnant body mass index, duration of breastfeeding, and timing of complementary food introduction are associated with infant weight gain. *Am J Clin Nutr* 2004; **80**, 1579-88.
- 16. Heude B, Forhan A, Slama R, *et al.* Cohort Profile: The EDEN mother-child cohort on the prenatal and early postnatal determinants of child health and development. *Int J Epidemiol* 2015.
- 17. Betoko A, Charles MA, Hankard R, *et al.* Infant feeding patterns over the first year of life: influence of family characteristics. *Eur J Clin Nutr* 2013; **67**, 631-637.
- 18. Botton J, Scherdel P, Regnault N, Heude B and Charles MA. Postnatal weight and height growth modeling and prediction of body mass index as a function of time for the study of growth determinants. *Ann Nutr Metab* 2014; **65**, 156-66.
- 19. Dewey KG, Peerson JM, Brown KH, *et al*. Growth of breast-fed infants deviates from current reference data: a pooled analysis of US, Canadian, and European data sets. World Health Organization Working Group on Infant Growth. *Pediatrics* 1995; **96**, 495-503.

- 20. Gubbels JS, Thijs C, Stafleu A, van Buuren S and Kremers SPJ. Association of breast-feeding and feeding on demand with child weight status up to 4 years. *International journal of pediatric obesity: IJPO: an official journal of the International Association for the Study of Obesity* 2011; **6**, e515-522.
- 21. Schack-Nielsen L, Sorensen TI, Mortensen EL and Michaelsen KF. Late introduction of complementary feeding, rather than duration of breastfeeding, may protect against adult overweight. *Am J Clin Nutr* 2010; **91**, 619-627.
- 22. Besharat Pour M, Bergstrom A, Bottai M, Magnusson J, Kull I and Moradi T. Age at adiposity rebound and body mass index trajectory from early childhood to adolescence; differences by breastfeeding and maternal immigration background. *Pediatr Obes* 2016.
- 23. Jwa SC, Fujiwara T and Kondo N. Latent protective effects of breastfeeding on late childhood overweight and obesity: A nationwide prospective study: Breastfeeding and Obesity in late Childhood. *Obesity* 2014; **22**, 1527-1537.
- 24. Weng SF, Redsell SA, Swift JA, Yang M and Glazebrook CP. Systematic review and metaanalyses of risk factors for childhood overweight identifiable during infancy. *Arch Dis Child* 2012; **97**, 1019-1026.
- 25. Hancox RJ, Stewart AW, Braithwaite I, *et al*. Association between breastfeeding and body mass index at age 6-7 years in an international survey. *Pediatr Obes* 2015; **10**, 283-7.
- 26. Giugliani ER, Horta BL, Loret de Mola C, Lisboa BO and Victora CG. Effect of breastfeeding promotion interventions on child growth: a systematic review and meta-analysis. *Acta Paediatr* 2015; **104**, 20-9.
- 27. Grote V, Schiess SA, Closa-Monasterolo R, *et al*. The introduction of solid food and growth in the first 2 y of life in formula-fed children: analysis of data from a European cohort study. *Am J Clin Nutr* 2011; **94**, 1785S-1793S.
- 28. Wilson AC, Forsyth JS, Greene SA, Irvine L, Hau C and Howie PW. Relation of infant diet to childhood health: seven year follow up of cohort of children in Dundee infant feeding study. *BMJ* 1998; **316**, 21-25.
- 29. Seach KA, Dharmage SC, Lowe AJ and Dixon JB. Delayed introduction of solid feeding reduces child overweight and obesity at 10 years. *International Journal of Obesity* 2010; **34**, 1475-1479.
- 30. Blondel B, Supernant K, Du Mazaubrun C, Bréart G and pour la Coordination nationale des Enquêtes Nationales P. [Trends in perinatal health in metropolitan France between 1995 and 2003: results from the National Perinatal Surveys]. *Journal De Gynécologie, Obstétrique Et Biologie De La Reproduction* 2006; **35**, 373-387.

	Values
Parental characteristics	
Maternal education (% university degree)	388 (38%)
Monthly family income > 3,000 €	316 (31%)
Primiparous	480 (47%)
Maternal pre-pregnancy BMI < 25 kg/m ²	775 (76%)
Paternal BMI $< 25 \text{ kg/m}^2$	493 (48%)
Maternal age at child's birth (yrs)	29.9 ± 4.7
The mother worked in the first 4 months	430 (42%)
Maternal smoking during pregnancy	219 (21%)
Child characteristics	
Female sex	500 (49%)
Gestational age (weeks of amenorrhea)	39.4 ± 1.5
Birth weight (g)	3299 ± 488
Birth length (cm)	50.3 ± 2.1
Never attended to child-care in the first year of life	112 (11%)
At 1y of age	
Weight (kg)	9.6 ± 1.0
Height (cm)	75.7 ± 2.5
BMI (kg/m ²)	16.8 ± 1.2
At 3y of age	
Weight (kg)	14.5 ± 1.6
Height (cm)	95.3 ± 3.4
BMI (kg/m ²)	15.9 ± 1.2
At 5y of age	
Weight (kg)	18.8 ± 2.3
Height (cm)	110.3 ± 4.4
$BMI (kg/m^2)$	15.4 ± 1.3
Other variables	
Recruitment center (% Poitiers)	578 (57%)

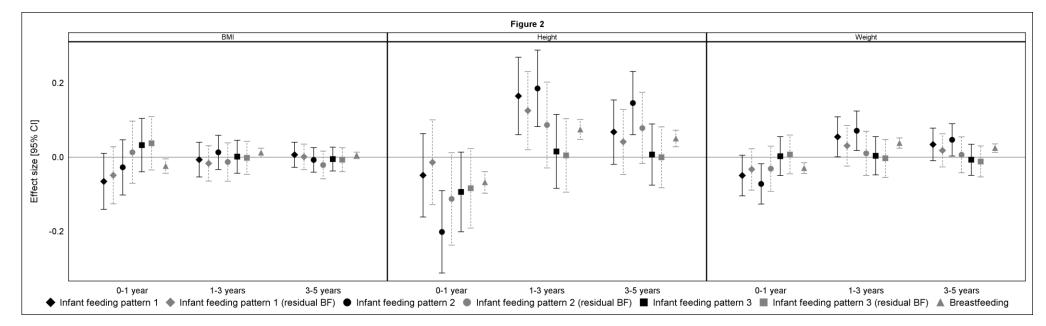






Model 1, in black, included all three infant feeding patterns in multivariable linear regressions, also adjusted for recruitment center, maternal age, maternal education level, family income, parity, maternal smoking, maternal pre-pregnancy BMI, paternal BMI, maternal return to work at 4 mo, infant's age at first attendance to child care, sex, gestational age and, for model on height, parental height. Model 2; in gray, included residuals of all three infant feeding pattern and breastfeeding in multivariable linear regressions, also adjusted for recruitment center, maternal age, maternal education level, family income, parity, maternal smoking, maternal pre-pregnancy BMI, paternal BMI, maternal return to work at 4 mo, infant's age at first attendance to child care, sex, gestational age and, for model on height, parental height.

Infant feeding pattern 1: Later dairy products introduction and use of ready-prepared baby foods; Infant feeding pattern 2: Long breastfeeding, later main meal food introduction and use of home-made foods; Infant feeding pattern 3: Use of ready-prepared adult foods.



13 Figure 2: Associations between infant feeding practices and change in anthropometric measurements from birth to 5 y (n=1022).

14

15 Change in anthropometric measurements was assessed by the final value, adjusted for the initial value.

Model 1, in black, included all three infant feeding pattern in multivariable linear regressions, also adjusted for recruitment center, maternal age, maternal education level, family income, parity, maternal smoking, maternal pre-pregnancy BMI, paternal BMI, maternal return to work at 4 mo, infant's age at first attendance to child care, sex, gestational age and, for model on height, parental height. Model 2; in gray, included residuals of all three infant feeding pattern and breastfeeding in multivariable linear regressions, also adjusted for recruitment center, maternal age, maternal education level, family income, parity, maternal smoking, maternal pre-pregnancy BMI, paternal BMI, maternal return to work at 4 mo, infant's age at first attendance to child care, sex, gestational age and, for model on height, parental height.

- 22 Infant feeding pattern 1: Later dairy products introduction and use of ready-prepared baby foods; Infant feeding pattern 2: Long breastfeeding, later main meal
- 23 food introduction and use of home-made foods; Infant feeding pattern 3: Use of ready-prepared adult foods.